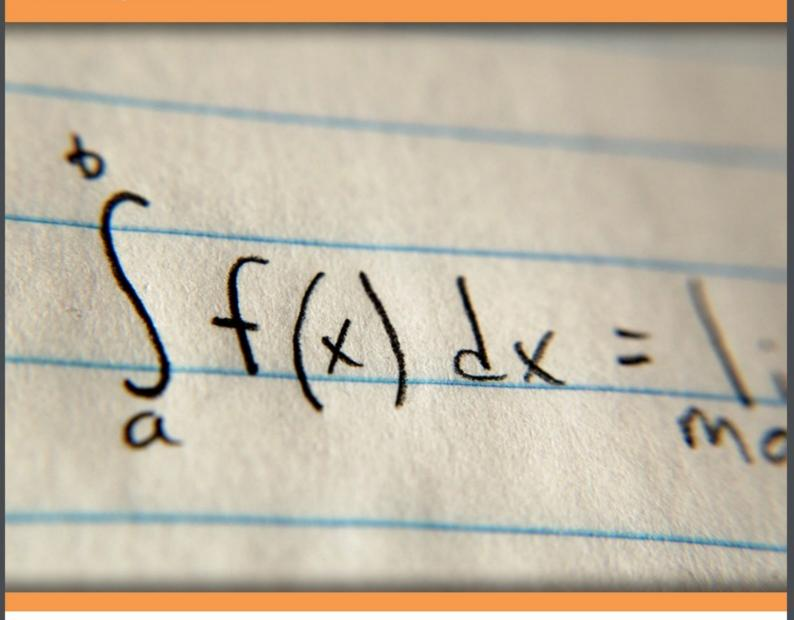
bookboon.com

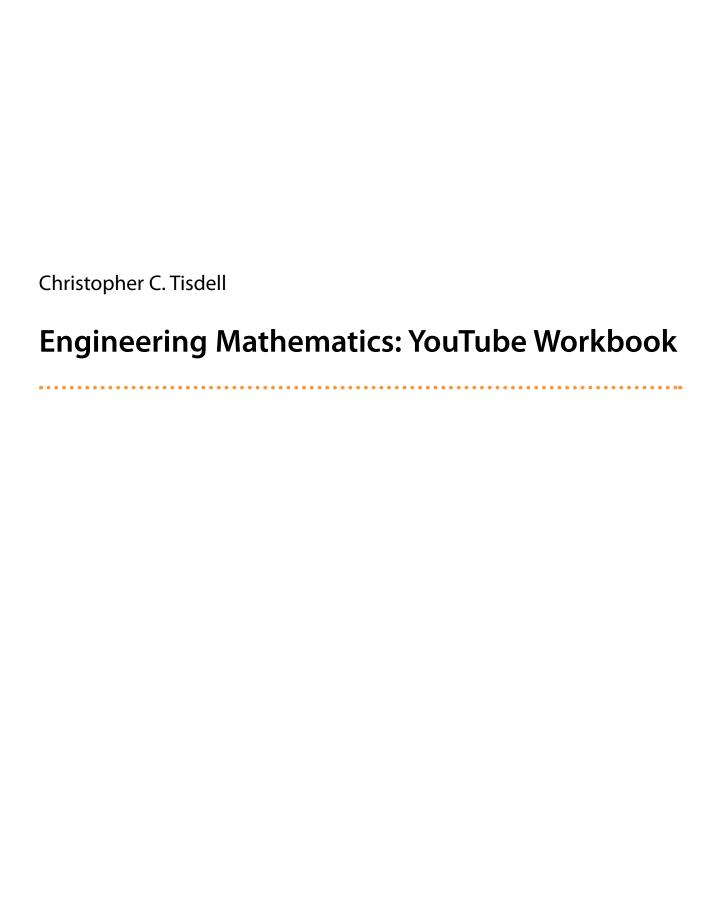
# Engineering Mathematics: YouTube Workbook

Christopher C. Tisdell



Download free books at

bookboon.com



Engineering Mathematics: YouTube Workbook © 2012 Christopher C. Tisdell & Ventus Publishing ApS ISBN 978-87-7681-961-3

# **Contents**

	How to use this workbook	8
	About the author	9
	Acknowledgments	10
1	Partial derivatives & applications	11
1.1	Partial derivatives & partial differential equations	12
1.2	Partial derivatives & chain rule	14
1.3	Taylor polynomial approximations: two variables	16
1.4	Error estimation	18
1.5	Differentiate under integral signs: Leibniz rule	20
2	Some max/min problems for multivariable functions	22
2.1	How to determine & classify critical points	23
2.2	More on determining & classifying critical points	25
2.3	The method of Lagrange multipliers	27
2.4	Another example on Lagrange multipliers	29
2.5	More on Lagrange multipliers: 2 constraints	31

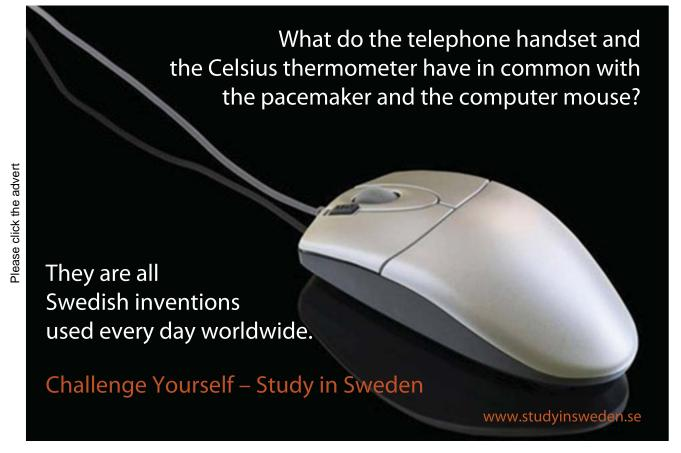


3	A glimpse at vector calculus	33
3.1	Vector functions of one variable	34
3.2	The gradient field of a function	36
3.3	The divergence of a vector field	38
3.4	The curl of a vector field	40
3.5	Introduction to line integrals	42
3.6	More on line integrals	44
3.7	Fundamental theorem of line integrals	46
3.8	Flux in the plane + line integrals	48
4	Double integrals and applications	50
4.1	How to integrate over rectangles	51
4.2	Double integrals over general regions	53
4.3	How to reverse the order of integration	55
4.4	How to determine area of 2D shapes	57
4.5	Double integrals in polar co-ordinates	59
4.6	More on integration & polar co-ordinates	61
4.7	Calculation of the centroid	63
4.8	How to calculate the mass of thin plates	65
5	Ordinary differential equations	67
5.1	Separable differential equations	68



Download free ebooks at bookboon.com

5.2	Linear, first-order differential equations	70
5.3	Homogeneous, first-order ODEs	72
5.4	2nd-order linear ordinary differential equations	74
5.5	Nonhomogeneous differential equations	76
5.6	Variation of constants / parameters	78
6	Matrices and quadratic forms	80
6.1	Quadratic forms	81
7	Laplace transforms and applications	83
7.1	Introduction to the Laplace transform	84
7.2	Laplace transforms + the first shifting theorem	86
7.3	Laplace transforms + the 2nd shifting theorem	88
7.4	Laplace transforms + differential equations	90
8	Fourier series	93
8.1	Introduction to Fourier series	94
8.2	Odd + even functions + Fourier series	96
8.3	More on Fourier series	98
8.4	Applications of Fourier series to ODEs	100
9	PDEs & separation of variables	102
9.1	Deriving the heat equation	103



	Bibliography	111
9.4	Wave equation and Fourier series	109
9.3	Heat equation & Fourier series	107
9.2	Heat equation & separation of variables	105

# STUDY FOR YOUR MASTER'S DEGREE IN THE CRADLE OF SWEDISH ENGINEERING

Chalmers University of Technology conducts research and education in engineering and natural sciences, architecture, technology-related mathematical sciences and nautical sciences. Behind all that Chalmers accomplishes, the aim persists for contributing to a sustainable future – both nationally and globally.



Please click the advert

## How to use this workbook

This workbook is designed to be used in conjunction with the author's free online video tutorials. Inside this workbook each chapter is divided into learning modules (subsections), each having its own dedicated video tutorial.

View the online video via the hyperlink located at the top of the page of each learning module, with workbook and paper / tablet at the ready. Or click on the Engineering Mathematics YouTube Workbook playlist where all the videos for the workbook are located in chronological order:

Engineering Mathematics YouTube Workbook Playlist http://www.youtube.com/playlist?list=PL13760D87FA88691D [1].

While watching each video, fill in the spaces provided after each example in the workbook and annotate to the associated text. You can also access the above via the author's YouTube channel

Dr Chris Tisdell's YouTube Channel http://www.youtube.com/DrChrisTisdell

The delivery method for each learning module in the workbook is as follows:

- Briefly motivate the topic under consideration;
- Carefully discuss a concrete example;
- Mention how the ideas generalize;
- Provide a few exercises (with answers) for the reader to try.

Incorporating YouTube as an educational tool means enhanced eLearning benefits, for example, the student can easily control the delivery of learning by pausing, rewinding (or fast–forwarding) the video as needed.

The subject material is based on the author's lectures to engineering students at UNSW, Sydney. The style is informal. It is anticipated that most readers will use this workbook as a revision tool and have their own set of problems to solve – this is one reason why the number of exercises herein are limited.

Two semesters of calculus is an essential prerequisite for anyone using this workbook.

## About the author

Dr Chris Tisdell is a mathematician within The School of Mathematics & Statistics at the University of New South Wales (UNSW) in Sydney, Australia.

Chris is interested in freely available learning materials, known as Open Educational Resources (OER). He has experimented with producing and sharing educational videos online through YouTube. Recognition of the success of this initiative has resulted in YouTube making Chris a "YouTube Partner in Education". Chris has been an early Australian contributor to the online educational hub "YouTube EDU".

Chris is also an active researcher, with interests in differential equations and their extensions. He has published over 70 research papers, most of which have been written during his 10 years at UNSW, Sydney. Chris has held visiting academic positions at: Imperial College London (John Yu Fellow); The University Of Hong Kong (Cheung Kong Fellow); and The University of Queensland (Ethel Raybould Fellow).

Before becoming a professional mathematician, Chris was a disc jockey (DJ) for over 10 years. He performed at nightclubs and music festivals throughout Australia and overseas alongside famous acts including: Fatboy Slim; Tiesto; Ferry Corsten; Chicane; Timo Maas; Faithless; Nick Warren; and Dave Seaman. He also ran a small record store. Some students believe this entertainment background helps Chris' mathematical lectures to be more engaging than most.

# Acknowledgments

The author thanks those who have read earlier drafts of this ebook and suggested improvements. This includes: Dr Bill Ellis; Mr Nicholas Fewster; and Mr Pingshun Huang – all at UNSW, Sydney.

Gratitude is also expressed to Ms Sophie Tergeist from bookboon.com Ltd. for inviting the author to undertake this work.

# Chapter 1

# Partial derivatives & applications





#### Get under the skin of it.

#### Graduate opportunities Cheltenham | £24,945 + benefits

One of the UK's intelligence services, GCHQ's role is two-fold: to gather and analyse intelligence which helps shape Britain's response to global events, and, to provide technical advice for the protection of Government communication and information systems. In doing so, our specialists – in IT, internet, engineering, languages, information assurance, mathematics and intelligence – get well beneath the surface of global affairs. If you thought the world was an interesting place, you really ought to explore our world of work.

#### TOP 100 GOVERNMENT EMPLOYER 2

Please click the advert

2 Silver

 ${\color{blue} www. careers in british in telligence. co.uk}$ 

Applicants must be British citizens. GCHQ values diversity and welcomes applicants from all sections of the community. We want our workforce to reflect the diversity of our work.

## 1.1 Partial derivatives & partial differential equations

View this lesson at http://www.youtube.com/watch?v=SV56UC31rbk, [2].

#### Motivation.

Partial differential equations (PDEs) are very important in modelling as their solutions unlock the secrets to a range of important phenomena in engineering and physics. The PDE known as the wave equation models sound waves, light waves and water waves. It arises in fields such as acoustics, electromagnetics and fluid dynamics.

#### Example.

Consider the wave equation

$$\frac{\partial^2 w}{\partial t^2} = c^2 \frac{\partial^2 w}{\partial x^2}, \quad c \text{ is a constant.}$$

Show that a solution is given by

$$w(t, x) := \cos(2x + 2ct).$$

- When verifying solutions to PDEs, compute the necessary derivatives and show that the PDE holds.
- In certain circumstances, the chain rule will be required to compute the partial derivatives of interest.

#### Exercises.

Consider the wave equation

$$\frac{\partial^2 w}{\partial t^2} = c^2 \frac{\partial^2 w}{\partial x^2}, \quad c \text{ is a constant.}$$

Show that another solution is given by

$$w(t, x) = \ln(3x + 3ct).$$

Show that the wave equation has solutions of a more general form

$$w(t,x) = f(x+ct)$$

where f is a sufficiently smooth function. (Hint: use the chain rule.)

### 1.2 Partial derivatives & chain rule

View this lesson at http://www.youtube.com/watch?v=HOzMR22HsiA, [3].

#### Motivation.

The chain rule is an important technique for computing derivatives and better–understanding rates of change of functions. For functions of two (or more) variables, the chain rule takes various forms.

#### Example.

Let the function w := f(x, y) have continuous partial derivatives. If we make a change of variables:  $x = r \cos \theta$ ;  $y = r \sin \theta$  then show that

$$\frac{\partial w}{\partial r} = \frac{\partial f}{\partial x} \cos \theta + \frac{\partial f}{\partial y} \sin \theta.$$

- It is generally helpful to draw a simple diagram to understand which form of the chain rule to apply.
- For functions of two (or more) variables, the chain rule takes a more profound form than the one–variable case.

#### Exercises.

Let the function w:=f(x,y) have continuous partial derivatives. If we make a change of variables:  $x=r\cos\theta; \ y=r\sin\theta$  then show that

$$\frac{\partial w}{\partial \theta} = -\frac{\partial f}{\partial x} r \sin \theta + \frac{\partial f}{\partial y} r \cos \theta.$$



#### **In Paris or Online**

International programs taught by professors and professionals from all over the world



BBA in Global Business
MBA in International Management / International Marketing
DBA in International Business / International Management
MA in International Education
MA in Cross-Cultural Communication
MA in Foreign Languages

Innovative – Practical – Flexible – Affordable

**Visit: www.HorizonsUniversity.org** Write: Admissions@horizonsuniversity.org

Call: 01.42.77.20.66

www.HorizonsUniversity.org

# 1.3 Taylor polynomial approximations: two variables

View this lesson at http://www.youtube.com/watch?v=ez\_HZZ9H2ao, [4].

#### Motivation.

Taylor polynomials are a very simple and useful way of approximating complicated functions. Taylor polynomials are desirable types of approximations as their polynomial structure make them easy to work with.

#### Example.

Using an appropriate Taylor polynomial, compute an approximation to

$$\sqrt{(1.02)^3 + (1.97)^3}$$
.

• The Taylor polynomial up to and including linear terms is usually a good starting approximation (unless a greater degree of accuracy is required)

$$T(x,y) := f(a,b) + f_x(a,b)(x-a) + f_y(a,b)(y-b).$$

• The use of a linear Taylor polynomial approximation geometrically equates to approximating surfaces by a suitable tangent plane.

#### Exercises.

Using an appropriate Taylor polynomial, compute an approximation to

$$\sqrt{(0.98)^3 + (2.03)^3}$$
.

[Ans: 2.9].

#### 1.4 Error estimation

View this lesson at http://www.youtube.com/watch?v=wLrHCkesOA8, [5].

#### Motivation.

When taking measurements (say, some physical dimensions), errors in the recorded measurements are a fact of life. In many cases we require measurements to be within some prescribed degree of accuracy. We now look at the effects of small variations in measurements and estimate the errors involved.

#### Example.

A cylindrical can has height h and radius r. We measure the height and radius and obtain 12cm and 5cm respectively, with errors in our measurements being no more than 0.5mm. As a result of the errors in our measurements for h and r, obtain an estimate on the percentage error in calculating the volume of the can.

- The main inequality used can be derived from the linear Taylor polynomial approximation for the function involved.
- Don't forget to unify the units involved!

#### Exercises.

- Re–examine the previous example by switching the recorded measurements for height and radius and then estimate the percentage error in V. Compare your estimate with the estimate of the previous example. [Ans 11/6%]
- We measure the length l and width w of a plot of land to be 40m and 10m respectively, with the errors in these measurements being no more than 0.5cm. As a result of the errors in l and w, obtain an estimate on the percentage error in calculating the area of the plot. [Ans: 1/16%]



Download free ebooks at bookboon.com

## 1.5 Differentiate under integral signs: Leibniz rule

View this lesson at http://www.youtube.com/watch?v=cipIYpDu9YY, [6].

#### Motivation.

Leibniz rule:

$$I(x) := \int_{a}^{b} f(t, x) dt$$

has derivative

$$I'(x) = \int_a^b \frac{\partial f}{\partial x}(t, x) dt.$$

There are two important motivational points concerning Leibniz' rule:

- If a function I defined by an integral is useful for modelling purposes, then it would seem to make sense that the derivative I' would also give us insight into the problem under consideration;
- Leibniz' rule can be applied to evaluate very challenging integrals.

#### Example.

If

$$F(x) := \int_{1}^{2} \frac{\cos tx}{t} dt$$

then calculate F'(x).

Let a=u(x) and b=v(x) be differentiable functions. If f and  $\partial f/\partial x$  are continuous on the region

$$S := \{(t, x): \ u(x) \le t \le v(x), \ c \le x \le d\}$$

then

$$I(x) := \int_{u(x)}^{v(x)} f(t, x) dt$$

has derivative

$$I'(x) = \int_{u(x)}^{v(x)} \frac{\partial f}{\partial x}(t, x) \ dt + f(v(x), x)v'(x) - f(u(x), x)u'(x).$$

#### Exercises.

If

$$F(x) := \int_2^3 \frac{\sin tx}{t} \ dt$$

then calculate F'(x).

[Ans:  $(\sin 3x - \sin 2x)/x$ .]

# Chapter 2

# Some max/min problems for multivariable functions

Copenhagen

Master of Excellence

Copenhagen Master of Excellence are two-year master degrees taught in English at one of Europe's leading universities

Come to Copenhagen - and aspire!

Apply now at www.come.ku.dk

Download free ebooks at bookboon.com

## 2.1 How to determine & classify critical points

View this lesson at http://www.youtube.com/watch?v=LGFlLcLnSfE, [7].

#### Motivation.

Functions of two (or more) variables enable us to model complicated phenomena in a more accurate way than, for example, by using functions of one variable. The determination and classification of critical points of functions is very important in engineering and the applied sciences as this information is sought in a wide range of problems involving modelling.

#### Example.

Determine and classify all the critical points of the function

$$f(x,y) := x^3 + y^3 - 3xy + 15.$$

Assume that f is continuous and has continuous partial derivatives up to and including all those of the second—order.

- Determine the critical points of f by solving the simultaneous equations:  $f_x = 0$  and  $f_y = 0$ .
- If (a, b) is a critical point determined from above and defining

$$D(a,b) := f_{xx}(a,b)f_{yy}(a,b) - [f_{xy}(a,b)]^{2}$$

then the nature of the critical points can be then determined via the **2nd**—**derivative test**:

- (i) If D(a,b) > 0 and  $f_{xx}(a,b) < 0$  then f has a local maximum at (a,b);
- (ii) If D(a,b) > 0 and  $f_{xx}(a,b) > 0$  then f has a local minimum at (a,b);
- (iii) If D(a, b) < 0 then f has a saddle point at (a, b);
- (iv) If D(a, b) = 0 then the 2nd-derivative test cannot be used and some other method or technique must be sought to classify our critical points.

#### Exercises.

Determine and classify all the critical points of the function

$$f(x,y) := x^2 + xy + 3x + 2y + 5.$$

[Ans: This f has one critical point at (-2,1) with our f having a saddle point at (-2,1).]

# 2.2 More on determining & classifying critical points

View this lesson at http://www.youtube.com/watch?v=lq2kdnRY5h8, [8].

#### Motivation.

The determination and classification of critical points of functions is very important in engineering and the applied sciences as this information is sought in a wide range of problems involving modelling. We now look at a more involved example.

#### Example.

Let A>0 be a constant. Determine and classify all the critical points of the function

$$f(x,y) := x^2 - Axy + y^2 + 7.$$

Hint – Discuss the cases: A = 2; 0 < A < 2; A > 2.



Assume that f is continuous and has continuous partial derivatives up to and including all those of the second—order.

- Determine the critical points of f by solving the simultaneous equations:  $f_x = 0$  and  $f_y = 0$ .
- If (a, b) is a critical point determined from above and defining

$$D(a,b) := f_{xx}(a,b)f_{yy}(a,b) - [f_{xy}(a,b)]^{2}$$

then the nature of the critical points can be then determined via the **2nd**—**derivative test**:

- (i) If D(a,b) > 0 and  $f_{xx}(a,b) < 0$  then f has a local maximum at (a,b);
- (ii) If D(a,b) > 0 and  $f_{xx}(a,b) > 0$  then f has a local minimum at (a,b);
- (iii) If D(a, b) < 0 then f has a saddle point at (a, b);
- (iv) If D(a, b) = 0 then the 2nd-derivative test cannot be used and some other method or technique must be sought to classify our critical points.

#### Exercises.

Determine and classify all the critical points of the functions:

(a) 
$$f(x,y) := x^2 + xy + y^2 + 3y + 3;$$

(b) 
$$f(x,y) := -x^2 - 1 - y^2$$
.

[Ans: (a) This f has one critical point at (1, -2) with f having a local minimum at (1, -2). (b) This f has one critical point at (0, 0) with f having a local maximum at (0, 0).]

## 2.3 The method of Lagrange multipliers

View this lesson at http://www.youtube.com/watch?v=4E-uLaRhrcA, [9].

#### Motivation.

The method of Lagrange multipliers is a very powerful technique enabling us to maximize or minimize a function that is subject to a constraint. Such kinds of problems frequently arise in engineering and applied mathematics, eg, designing a cylindrical silo to maximize its volume subject to a certain fixed amount of building material.

#### Example.

Consider a thin, metal plate that occupies the region in the XY-plane

$$\Omega := \{(x, y) : x^2 + y^2 \le 25\}.$$

If  $f(x,y) := 4x^2 - 4xy + y^2$  denotes the temperature (in degrees C) at any point (x,y) in  $\Omega$  then determine the highest and lowest temperatures on the edge of the plate.

Suppose f and g have continuous partial derivatives and:  $\partial g/\partial x \neq 0$ ;  $\partial g/\partial y \neq 0$ ; when g = 0.

• If f is our function to maximize/minimize and g=0 is our constraint then the method of Lagrange multipliers involves calculating the critical points of the Lagrangian function

$$L := f - \lambda g$$

where  $\lambda$  is the Lagrange multiplier.

- To solve the resulting simultaneous equations, some creativity is often required.
- If L has more than one critical point then compare values of f at each critical point to determine which gives max/min values of f.

#### Exercises.

Determine the maximum value of f(x,y) := xy subject to the constraint g(x,y) := x + y - 16 = 0. [Ans: At (8,8), f has a maximum value of 64.]



MMU is proud to be one of the most popular universities in the UK. Some 34,000 students from all parts of the globe select from its curricula of over 1,000 courses and qualifications.

We are based in the dynamic yet conveniently compact city of Manchester, located at the heart of a sophisticated transport network including a major international airport on the outskirts. Parts of the campus are acclaimed for their architectural style and date back over 150 years, in direct contrast to our teaching style which is thoroughly modern, innovative and forward-thinking.

MMU offers undergraduate and postgraduate courses in the following subject areas:

- Art, Design & Performance
- Computing, Engineering & Technology
- Business & Management
- · Science, Environmental Studies & Geography
- Law, Education & Psychology
- Food, Hospitality, Tourism & Leisure Studies
- Humanities & Social Science

For more details or an application form please contact MMU International. email: international@mmu.ac.uk telephone: +44 (0)161 247 1022 www.mmu.ac.uk/international

Metropolitan

University

#### 2.4 Another example on Lagrange multipliers

View this lesson at http://www.youtube.com/watch?v=5w-b1yU9hy4, [10].

#### Motivation.

The method of Lagrange multipliers is a very powerful technique enabling us to maximize or minimize a function that is subject to a constraint. Such kinds of problems frequently arise in engineering and applied mathematics.

#### Example.

The temperature at a point (x, y) on a metal plate in the XY-plane is given by

$$T(x,y) := 6xy.$$

Use the method of Lagrange to determine the maximum temperature on the circle  $x^2 + y^2 = 8.$ 

Suppose f and g have continuous partial derivatives and:  $\partial g/\partial x \neq 0$ ;  $\partial g/\partial y \neq 0$ ; when g = 0.

• If f is our function to maximize/minimize and g=0 is our constraint then the method of Lagrange multipliers involves calculating the critical points of the Lagrangian function

$$L := f - \lambda g$$

where  $\lambda$  is the Lagrange multiplier.

- To solve the resulting simultaneous equations, some creativity is often required.
- If L has more than one critical point then compare values of f at each critical point to determine which gives max/min values of f.

#### Exercises.

Minimize  $f(x, y, z) := x^2 + y^2 + z^2$  subject to the constraint g(x, y) := 2x - y + z - 1 = 0. [Ans: At (1/3, 1/6, -1/6), f has a maximum value of 2/9.]

### 2.5 More on Lagrange multipliers: 2 constraints

View this lesson at http://www.youtube.com/watch?v=7fRYd8PKeGY, [11].

#### Motivation.

The method of Lagrange multipliers is a very powerful technique enabling us to maximize or minimize a function that is subject to a constraint. Sometimes we have two (or more) constraints. Such kinds of problems frequently arise in engineering and applied mathematics.

#### Example.

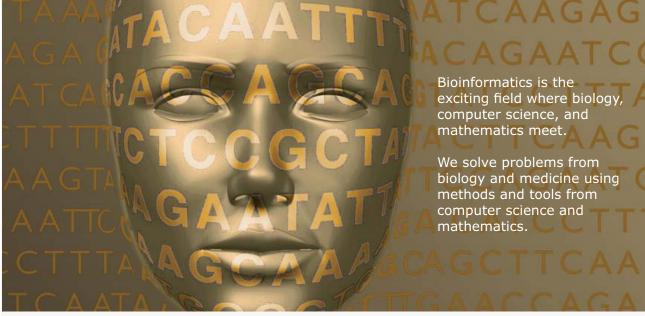
Maximize the function  $f(x, y, z) := x^2 + 2y - z^2$  subject to the constraints:

$$g_1(x, y, z) := 2x - y = 0;$$
  $g_2(x, y, z) := y + z = 0.$ 



Please click the advert

# Develop the tools we need for Life Science Masters Degree in Bioinformatics



Read more about this and our other international masters degree programmes at www.uu.se/master

• If f is our function to maximize/minimize and  $g_1 = 0$ ,  $g_2 = 0$  are our constraints then the method of Lagrange multipliers involves calculating and comparing the critical points of the Lagrangian function

$$L := f - [\lambda_1 g_1 + \lambda_2 g_2]$$

where  $\lambda_1, \lambda_2$  are the Lagrange multipliers.

- To solve the resulting simultaneous equations, some creativity is often required.
- If L has more than one critical point then compare values of f at each critical point to determine which gives max/min values of f.

#### Exercises.

Determine the minimum value of  $f(x, y, z) := x^2 + y^2 + z^2$  subject to the constraints:

$$g_1(x, y, z) := x + 2y + 3z - 6 = 0;$$
  $g_2(x, y, z) := x + 3y + 9z - 9 = 0.$ 

[Ans: Min value occurs at (1 + 22/59, 2 + 5/59, 9/59).]

# Chapter 3

# A glimpse at vector calculus



Download free ebooks at bookboon.com

#### 3.1 Vector functions of one variable

View this lesson at http://www.youtube.com/watch?v=hmNlDuk08Yk, [12].

#### Motivation.

Vector—valued functions allow us more flexibility in the modelling of phenomena in two and three dimensions, such as the orbits of planets. The most basic of vector—valued functions are those involving one variable which can be used to describe and analyze curves in space.

#### Example.

Consider the function  $\mathbf{r}(t) := (\cos t, \sin t, t)$  for  $t \ge 0$ .

- 1. Sketch and describe the curve associated with  $\mathbf{r}$ .
- 2. If a particle travels along this curve (with t representing time) then calculate  $\mathbf{r}'(t)$  and show that its speed is constant.
- 3. Calculate

$$\int_0^{\pi} \mathbf{r}(t) dt.$$

- Differentiation, integration and limits of vector—valued functions of one variable involve differentiation, integration and limits of each component function.
- For smooth curves,  $\mathbf{r}'(t)$  is a tangent vector to the curve and points in the direction of motion  $\mathbf{r}'(t)/\|\mathbf{r}'(t)\|$ .

#### Exercises.

Consider the function  $\mathbf{r}(t) := (2\cos t, 3\sin t)$  for  $t \ge 0$ .

- 1. Sketch and describe the curve associated with r.
- 2. If a particle travels along this curve (with t representing time) then calculate  $\mathbf{r}'(t)$ . Is the speed constant?
- 3. Calculate

$$\int_{-\pi}^{\pi} \mathbf{r}(t) dt.$$

[Ans: 1. The curve is the ellipse  $x^2/4 + y^2/9 = 1$ ; 2.  $\mathbf{r}'(t) = (-2\sin t, 3\cos t)$ . No.; 3. (0,0).]

## 3.2 The gradient field of a function

View this lesson at http://www.youtube.com/watch?v=Xw5wsWDt1Cg, [13].

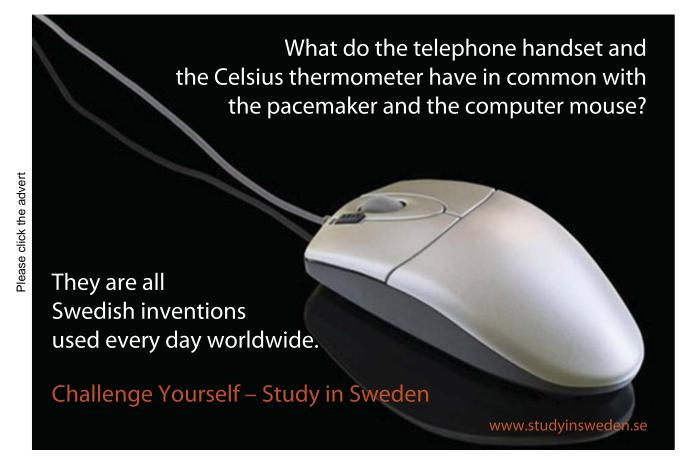
#### Motivation.

The gradient field of a function is one of the basic concepts of vector calculus. It can be used to construct normal vectors to curves and surfaces, it can be applied to calculate slopes of tangent lines to surfaces in any direction, and can be very useful when integrating over curves (line integrals) to compute work done.

#### Example.

Consider the function  $f(x,y) := x^2 + 4y^2$ .

- 1. Compute  $\nabla f$ .
- 2. Show that  $\nabla f$  is normal to the level curve f(x,y) = 16.
- 3. Calculate the rate of change (directional derivative) of f at (1,1) in the direction  $\mathbf{u} = (1,1)$ .



- The gradient readily generalizes to equations involving three or more variables,  $\nabla f = (f_x, f_y, f_z)$ .
- For differentiable functions f the vector  $\nabla f$  will always be normal to level curves / level surfaces of f.
- For differentiable functions of two variables the directional derivative of f at  $P(x_0, y_0)$  in the direction of  $\mathbf{u}$  is just the slope of the tangent line to the surface of f with the tangent line lying in the vertical plane that contains  $(x_0, y_0, f(x_0, y_0))$  and  $\mathbf{u}$ .
- Directional derivatives are generalizations of partial derivatives.

#### Exercises.

Consider the function  $f(x, y, z) := x^2 + y^2 - z^2$ .

- 1. Compute  $\nabla f$ .
- 2. Compute a normal vector to the surface f(x, y, z) = -7 at (1, 1, 3).
- 3. Calculate the rate of change (directional derivative) of f at (1,1,1) in the direction  $\mathbf{u} = (1,1,1)$ .

[Ans: 1. 
$$(2x, 2y, -2z)$$
; 2.  $(2, 2, -6)$ ; 3.  $2/\sqrt{3}$ .]

### 3.3 The divergence of a vector field

View this lesson at http://www.youtube.com/watch?v=quZlfp59iJg, [14].

#### Motivation.

The divergence of a vector field is one of the basic concepts of vector calculus. It measures expansion and compression of a vector field and can be very useful when integrating over curves (line integrals) and surfaces to compute flux.

#### Example.

- (a) If  $\mathbf{F}(x, y, z) := (x^2 y, y + z, z^2 x)$  then compute  $\nabla \bullet \mathbf{F}$  at (1, 2, 3).
- (b) If  $\mathbf{G}(x,y) := (0,x)$  then compute  $\nabla \bullet \mathbf{G}$ . Sketch  $\mathbf{G}$  and show that there is a zero net outflow over each rectangle.

- The divergence measures net outflow of a vector field.
- If the divergence is positive everywhere, then there is a net outflow over every closed curve / surface.
- If the divergence is negative everywhere, then there is a net inflow over every closed curve / surface.
- A vector field with zero divergence everywhere is called "incompressible" with zero net outflow over every closed curve / surface.

#### Exercises.

Consider  $\mathbf{F}(x, y, z) := (x \cos y, y \sin x, z^2 - 1)$  and  $\mathbf{G}(x, y) := (x, y)$ .

- 1. Compute  $\nabla \cdot \mathbf{F}$  and  $\nabla \cdot \mathbf{G}$ .
- 2. Sketch **G** and show that there is a net outflow over each circle in the plane.

[Ans: 1.  $\cos y + \sin x + 2z$ , 2; 2. Sketch **G** and graphically show the net outflow is positive.]

#### 3.4 The curl of a vector field

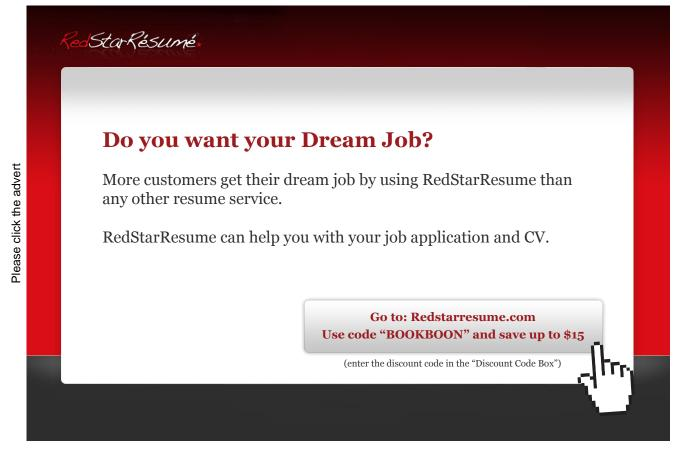
View this lesson at http://www.youtube.com/watch?v=qeOTOYufpSY, [15].

#### Motivation.

The curl of a vector field is one of the basic concepts of vector calculus. It measures rotation in a vector field and can be very useful when integrating over curves (line integrals) and surfaces.

#### Example.

- (a) If  $\mathbf{F}(x, y, z) := (x^2 y, y + z, z^2 x)$  then compute  $\nabla \times \mathbf{F}$  at (1, 2, 3).
- (b) If  $\mathbf{G}(x,y) := (y,0)$  then compute the scalar curl of  $\mathbf{G}$ . Sketch  $\mathbf{G}$  and discuss the rotation in  $\mathbf{G}$ .



- The curl measures rotation in a vector field.
- If the scalar curl is positive everywhere in the plane, then there is an anticlockwise rotation of a paddlewheel in the plane about its axis.
- If the scalar curl is negative everywhere in the plane, then there is clockwise rotation of a paddlewheel in the plane about its axis.
- A vector field with zero curl everywhere is called "irrotational". In the plane this means a paddlewheel in the vector field not spinning about its axis.

#### Exercises.

Consider  $\mathbf{F}(x, y, z) := (z \cos y, z \sin x, z^2 - y^3)$  and  $\mathbf{G}(x, y) := (x, y)$ .

- 1. Compute  $\nabla \times \mathbf{F}$  and the scalar curl of  $\mathbf{G}$ .
- 2. Sketch **G** and graphically show that **G** is irrotational.

[Ans: 1.  $(-3y^2 - \sin x, \cos y, z \cos x + z \sin y)$ , 0; 2. Sketch **G** and graphically show a paddlewheel cannot rotate about its axis.]

### 3.5 Introduction to line integrals

View this lesson at http://www.youtube.com/watch?v=6YuyBnXBFXg, [16].

#### Motivation.

A line integral involves the integration of functions over curves. Applications include: calculating work done; determining the total mass and center of mass of thin wires; and also finding flux over curves.

#### Example.

(a) If f(x,y) := x + y and  $\mathcal C$  is the unit circle with center at (0,0) then compute the line integral

$$\int_{\mathcal{C}} f \ ds.$$

(b) If  $\mathbf{F}(x,y) := (-y+1)\mathbf{i} + x\mathbf{j}$  and  $\mathcal{C}$  is oriented via an anticlockwise rotation then compute the line integral

$$\int_{\mathcal{C}} \mathbf{F} \bullet d\mathbf{r}.$$

• For a smooth curve C with parametrization  $\mathbf{r} = \mathbf{r}(t), a \leq t \leq b$ 

$$\int_{\mathcal{C}} f \ ds = \int_{a}^{b} f(\mathbf{r}(t)) \|\mathbf{r}'(t)\| dt.$$

• For an oriented smooth curve C with parametrization  $\mathbf{r} = \mathbf{r}(t), a \leq t \leq b$ 

$$\int_{\mathcal{C}} \mathbf{F} \bullet d\mathbf{r} = \int_{\mathcal{C}} \mathbf{F} \bullet \hat{\mathbf{T}} ds$$

where  $\hat{\mathbf{T}}$  is the unit tangent vector in the direction of motion.

#### Exercises.

Let  $\mathcal{C}$  be part of a parabola  $y = x^2$  parametrized by  $\mathbf{r}(t) = t\mathbf{i} + t^2\mathbf{j}, \ 0 \le t \le 2$ .

1. If  $f(x,y) := x^2 - y + x$  then compute

$$\int_{\mathcal{C}} f \ ds.$$

2. If C is oriented in the direction from (0,0) to (1,1) and if  $\mathbf{F}(x,y) := 2x\mathbf{i} + y\mathbf{j}$  then compute

$$\int_{\mathcal{C}} \mathbf{F} \bullet d\mathbf{r}.$$

What answer would we obtain if we reversed the orientation of C?

[Ans: 1. 27/12; 2. 3/2, while reversing the orientation would give -3/2.]

### 3.6 More on line integrals

View this lesson at http://www.youtube.com/watch?v=S2rT2zK2bdo, [17].

#### Motivation.

A line integral involves the integration of functions over curves. Applications include: calculating work done; determining the total mass and center of mass of thin wires; and also finding flux over curves. An important part of the integration process is to appropriately describe the curve of integration by "parametrization".


#### Example.

For the vector field

$$\mathbf{F} = 8e^{-x}\mathbf{i} + \cosh z\mathbf{j} - y^2\mathbf{k}$$

calculate:

- (i)  $\nabla \bullet \mathbf{F}$  (i.e. div  $\mathbf{F}$ ) and  $\nabla \times \mathbf{F}$  (i.e. curl  $\mathbf{F}$ );
- (ii) The line integral of **F** along the straight line from A(0,1,0) to  $B(\ln(2),1,2)$ .



Download free ebooks at bookboon.com

• For a smooth curve C with parametrization  $\mathbf{r} = \mathbf{r}(t), a \leq t \leq b$ 

$$\int_{\mathcal{C}} f \ ds = \int_{a}^{b} f(\mathbf{r}(t)) \|\mathbf{r}'(t)\| dt.$$

• For an oriented smooth curve C with parametrization  $\mathbf{r} = \mathbf{r}(t), a \leq t \leq b$ 

$$\int_{\mathcal{C}} \mathbf{F} \bullet d\mathbf{r} = \int_{\mathcal{C}} \mathbf{F} \bullet \hat{\mathbf{T}} ds$$

where  $\hat{\mathbf{T}}$  is the unit tangent vector in the direction of motion.

#### Exercises.

Let  $\mathcal{C}$  be the curve parametrized by  $\mathbf{r}(t) = t^2 \mathbf{i} + \sqrt{t} \mathbf{j} + \sqrt{t} \mathbf{k}$ , from t = 2 to t = 4. If  $\mathbf{F}(x, y, z) := x^2 \mathbf{i} - z \mathbf{j} + 2xy \mathbf{k}$  then compute

$$\int_{\mathcal{C}} \mathbf{F} \bullet d\mathbf{r}.$$

[Ans: 49013/3.]

### 3.7 Fundamental theorem of line integrals

View this lesson at http://www.youtube.com/watch?v=nH5KCrEuvyA, [18].

#### Motivation.

A line integral involves the integration of functions over curves. In certain cases the value of the line integral is independent of the curve between two points. In such a case we may apply a "fundamental theorem of line integrals".

#### Example.

Consider the vector field

$$\mathbf{F} := (2xyz + \cos x)\mathbf{i} + x^2z\mathbf{j} + (x^2y + e^z)\mathbf{k}.$$

- i) Show that  $\nabla \times \mathbf{F} = \text{curl } \mathbf{F} = \mathbf{0}$ .
- ii) Find a scalar field  $\phi$  such that  $\nabla \phi = \text{grad } \phi = \mathbf{F}$ .
- iii) Hence or otherwise evaluate  $\int_{\mathcal{C}} \mathbf{F} \cdot d\mathbf{r}$  where the path  $\mathcal{C}$  is parametrized by

$$\mathbf{r}(t) := (\sin t, \cos t, t), \text{ from } t = 0 \text{ to } t = 2\pi.$$

• If there is a scalar–valued function  $\phi$  such that  $\nabla \phi = \mathbf{F}$  then the line integral

$$\int_{\mathcal{C}} \mathbf{F} \bullet d\mathbf{r}$$

is independent of the path  $\mathcal C$  from starting point A to ending point B. Furthermore,

$$\int_{\mathcal{C}} \mathbf{F} \cdot d\mathbf{r} = \phi(B) - \phi(A).$$

• If curl  $\mathbf{F} = \mathbf{0}$  then a  $\phi$  will exist such that  $\nabla \phi = \mathbf{F}$ .

#### Exercises.

Consider the vector field

$$\mathbf{F} := yz\mathbf{i} + xz\mathbf{j} + xy\mathbf{k}.$$

Evaluate  $\int_{\mathcal{C}} \mathbf{F} \bullet d\mathbf{r}$  where  $\mathcal{C}$  is any path from (0,0,0) to (2,1,3). [Ans: 3.]

## Trust and responsibility

NNE and Pharmaplan have joined forces to create NNE Pharmaplan, the world's leading engineering and consultancy company focused entirely on the pharma and biotech industries.

Inés Aréizaga Esteva (Spain), 25 years old Education: Chemical Engineer – You have to be proactive and open-minded as a newcomer and make it clear to your colleagues what you are able to cope. The pharmaceutical field is new to me. But busy as they are, most of my colleagues find the time to teach me, and they also trust me. Even though it was a bit hard at first, I can feel over time that I am beginning to be taken seriously and that my contribution is appreciated.



NNE Pharmaplan is the world's leading engineering and consultancy company focused entirely on the pharma and biotech industries. We employ more than 1500 people worldwide and offer global reach and local knowledge along with our all-encompassing list of services.

nnepharmaplan.com

nne pharmaplan®

Please click the advert

### 3.8 Flux in the plane + line integrals

View this lesson at http://www.youtube.com/watch?v=YHiTuLNu3Sc, [19].

#### Motivation.

We show how line integrals can be used to calculate the outward flux (flow rate) of a vector field over a closed curve in the plane. Such ideas have important applications to fluid flow.

#### Example.

Let C be the ellipse  $x^2/4 + y^2 = 1$ .

- (a) Compute an outward–pointing normal vector  $\mathbf{n}$  to  $\mathcal{C}$ .
- (b) If  $\mathbf{F}(x,y) := 4x\mathbf{i} + y\mathbf{j}$  then compute the outward flux over  $\mathcal{C}$ .

- For a closed, smooth curve  $\mathcal{C}$  with parametrization  $\mathbf{r} = \mathbf{r}(t)$ ,  $a \leq t \leq b$  a normal vector to  $\mathcal{C}$  may be produced by calculating  $\mathbf{r}' \times \mathbf{k}$  (or  $\mathbf{k} \times \mathbf{r}'$ ).
- For a smooth curve C with parametrization  $\mathbf{r} = \mathbf{r}(t)$ ,  $a \leq t \leq b$  and with outward pointing unit normal vector  $\hat{\mathbf{n}}$  we can compute the outward flux over C via

$$\oint_{\mathcal{C}} \mathbf{F} \bullet \hat{\mathbf{n}} \ ds.$$

#### Exercises.

Let C be the circle with centre (0,0) and radius 2.

- 1. Compute an outward–pointing normal vector  $\mathbf{n}$  to  $\mathcal{C}$ .
- 2. If  $\mathbf{F}(x,y) := (x+1)\mathbf{i} + y\mathbf{j}$  the compute the outward flux over  $\mathcal{C}$ .
- 3. Compute

$$\int \int_{\Omega} \nabla \bullet \mathbf{F} \ dA$$

where  $\Omega$  is the disc (bounded by  $\mathcal{C}$ ). Compare your answer with (b).

[Ans: 1. If  $\mathbf{r}(t) = (2\cos t, 2\sin t)$ ,  $0 \le t \le 2\pi$  then  $\hat{\mathbf{n}} = (\cos t, \sin t)$ ; 2.  $8\pi$ , 3.  $8\pi$ .]

# Chapter 4

# Double integrals and applications



### 4.1 How to integrate over rectangles

View this lesson at http://www.youtube.com/watch?v=My6sdEekbHM, [20].

#### Motivation.

Double integrals are a generalisation of the basic single integral seen in high—school. Double integrals enable us to work with more complicated problems in higher dimensions and find many engineering applications, for example, in calculating centre of mass and moments of inertia of thin plates.

#### Example.

Evaluate

$$I := \int_{1}^{3} \int_{2}^{3} (x^{2} - 2xy + 2y^{3}) \ dy \ dx.$$

- When evaluating a given double integral, perform the "inside" integral first and then move to the outside integral.
- Fubini's Theorem (simple version): If f = f(x, y) is continuous on the rectangle

$$R := \{(x, y) : a \le x \le b, \ c \le y \le d\}$$

then

$$\iint_{R} f(x,y) \ dA = \int_{c}^{d} \int_{a}^{b} f(x,y) \ dx \ dy = \int_{a}^{b} \int_{c}^{d} f(x,y) \ dy \ dx.$$

• It is generally a good idea to sketch the region of integration so as to betterunderstand the geometry of the problem.

#### Exercises.

Evaluate:

(a) 
$$\int_0^1 \int_1^2 (x^2 - 2x + y) \, dy \, dx;$$
(b) 
$$\int_0^2 \int_0^1 (x^2 + y^2) \, dx \, dy.$$

(b) 
$$\int_0^2 \int_0^1 (x^2 + y^2) \ dx \ dy$$

[Ans: (a) 5/6; (b) 10/3.]

### 4.2 Double integrals over general regions

View this lesson at http://www.youtube.com/watch?v=9cAVY9niDnI, [21].

#### Motivation.

We now learn how to integrate over more general two-dimensional regions than just rectangles.

#### Example.

Evaluate

$$I := \iint_{\Omega} (x^2 y + y^3) \ dy \ dx$$

where

$$\Omega := \{(x,y) : x^2 + y^2 \le 1, \ x \ge 0, \ y \ge 0\}.$$



Download free ebooks at bookboon.com

- To form a integral over more general two-dimensional regions we appropriately describe its boundary (or edges).
- When evaluating a given double integral, perform the "inside" integral first and then move to the outside integral.
- It is generally a good idea to sketch the region of integration so as to better understand the geometry of the problem.

#### Exercises.

Evaluate:

(a) 
$$\int_0^1 \int_0^x (x^2 - 2x + y) \ dy \ dx;$$
(b) 
$$\int_0^1 \int_0^y (x^2 + y^2) \ dx \ dy.$$

(b) 
$$\int_0^1 \int_0^y (x^2 + y^2) \ dx \ dy$$

[Ans: (a) 3/4; (b) 1/3.]

### 4.3 How to reverse the order of integration

View this lesson at http://www.youtube.com/watch?v=zxyx73HAtfQ, [22].

#### Motivation.

The order of integration in double integrals can sometimes be reversed and can lead to a greatly simplied (but equivalent) double integral that is easier to evaluate than the original one. This "order reversion" technique can be used when performing calculations involving the applications associated with double integrals.

#### Example.

Evalute the following integral by reversing the order of integration

$$I := \int_0^1 \int_{\sqrt{x}}^1 \sqrt{1 + y^3} \, dy \, dx.$$

When reversing the order of integration, the region of integration needs to be suitably redescribed. Appropriate diagrams will help with understanding the geometry of the problem and hence will assist with the redescription of the region of integration.

#### Exercises.

Evalute the following integral by reversing the order of integration

$$I := \int_0^4 \int_{3x}^{12} \sin(y^2) \ dy \ dx.$$

[Ans:  $(1 - \cos 144)/6$ .]



### 4.4 How to determine area of 2D shapes

View this lesson at http://www.youtube.com/watch?v=wiFUGkHTmOO, [23].

#### Motivation.

Double integrals are a generalisation of the basic single integral seen in high–school. They can be used to determine the area of two–dimensional shapes, which can be an important part of, for example, determining the centroid.

#### Example.

Using double integrals, calculate the area of the region bounded by the curves:

$$y = \sqrt{x}; \quad y = x; \quad y = x/2.$$

• Assume that f is continuous on a two–dimensional region  $\Omega$ . We can calculate the area of  $\Omega$  by evaluating

$$\iint_{\Omega} dA.$$

- If  $\Omega$  is not a simple region then it may be possible to deconstruct  $\Omega$  into simple parts in order to calculate the integral(s) involved.
- It is generally a good idea to sketch the region of integration so as to better–understand the geometry of the problem.

#### Exercises.

(a) Use double integrals to determine the area of the region bounded by the lines:

$$y = x^3; \quad y = x^2.$$

(b) If you are familiar with double integrals in polar coordinates, then prove that the area of a circle with radius R > 0 is  $\pi R^2$  using double integration.

[Ans: (a)  $1/12 u^2$  where  $u^2$  means "square units".]

### 4.5 Double integrals in polar co-ordinates

View this lesson at http://www.youtube.com/watch?v=zknGq9CvZTQ, [24].

#### Motivation.

We know from basic calculus that sometimes a change of variables can greatly simplify very complicated integrals. We now explore this idea in the more general setting of double integrals under a specific change of variables known as polar coordinates.

#### Example.

Consider the double integral

$$\int_0^{1/\sqrt{2}} \int_y^{\sqrt{1-y^2}} 3y \ dx \ dy.$$

- (i) Sketch of the region of integration.
- (ii) Evaluate the double integral by applying polar coordinates.

### **Sharp Minds - Bright Ideas!**

Employees at FOSS Analytical A/S are living proof of the company value - First - using new inventions to make dedicated solutions for our customers. With sharp minds and cross functional teamwork, we constantly strive to develop new unique products - Would you like to join our team?

FOSS works diligently with innovation and development as basis for its growth. It is reflected in the fact that more than 200 of the 1200 employees in FOSS work with Research & Development in Scandinavia and USA. Engineers at FOSS work in production, development and marketing, within a wide range of different fields, i.e. Chemistry, Electronics, Mechanics, Software, Optics, Microbiology, Chemometrics.

#### We offer

Please click the advert

A challenging job in an international and innovative company that is leading in its field. You will get the opportunity to work with the most advanced technology together with highly skilled colleagues.

Read more about FOSS at www.foss.dk - or go directly to our student site www.foss.dk/sharpminds where you can learn more about your possibilities of working together with us on projects, your thesis etc.

### **FOSS**

The Family owned FOSS group is the world leader as supplier of dedicated, high-tech analytical solutions which measure and control the quality and production of agricultural, food, pharmaceutical and chemical products Main activities are initiated from Denmark, Sweden and USA with headquarters domiciled in Hillerød, DK. The products are marketed globally by 23 sales companies and an extensive net of distributors. In line with the corevalue to be 'First', the company intends to expand its market position.



#### **Dedicated Analytical Solutions**

FOSS Slangerupgade 69 3400 Hillerød Tel. +45 70103370

www.foss.dk



When transfering double integrals from Cartesian co-ordinates to polar co-ordinates, the three essential substitutions are:

$$x = r\cos\theta; \quad y = r\sin\theta; \quad dA = r dr d\theta.$$

It is generally a good idea to sketch the region of integration so as to better–understand the geometry of the problem.

#### Exercises.

Describe, in polar co-ordinates, the set of points of the unit disc  $\Omega$  that has centre (0,0) and that lie in the first quadrant  $(x \ge 0, y \ge 0)$ . Hence, evaluate

$$I := \int \int_{\Omega} \sqrt{x^2 + y^2} \ dA.$$

[Ans:  $\pi/6$ ].

### 4.6 More on integration & polar co-ordinates

View this lesson at http://www.youtube.com/watch?v=TOa3hgRT7iA, [25].

#### Motivation.

We know from basic calculus that sometimes a change of variables can greatly simplify very complicated integrals. We now explore this idea in the more general setting of double integrals under a specific change of variables known as polar coordinates.

#### Example.

Evaluate by using polar co–ordinates

$$I := \int_0^2 \int_{-\sqrt{2y-y^2}}^{\sqrt{2y-y^2}} \sqrt{x^2 + y^2} \ dx \ dy.$$

• When transfering double integrals from Cartesian co-ordinates to polar co-ordinates, the three essential substitutions are:

$$x = r\cos\theta; \quad y = r\sin\theta; \quad dA = r dr d\theta.$$

• It is generally a good idea to sketch the region of integration so as to better–understand the geometry of the problem.

#### Exercises.

Evaluate by using polar co-ordinates

$$I := \int_0^2 \int_{-\sqrt{4-x^2}}^{\sqrt{4-x^2}} x^2 y^2 \ dy \ dx.$$

[Ans:  $4\pi/3$ ].



### 4.7 Calculation of the centroid

View this lesson at http://www.youtube.com/watch?v=rIVB-OsNJvY, [26].

#### Motivation.

In engineering, the word centroid means the geometric center of an object's shape. If a physical object (for example, a thin plate) has uniform density, then its center of mass is the same as the centroid of its shape. Double integrals can be used to calculate the centroid of simple two–dimensional regions.

#### Example.

Calulate the centroid of the region that lies in the first quadrant of the XY-plane, bounded by the circle

$$x^2 + y^2 = a^2, \qquad a > 0.$$

• The co–ordinates  $(\bar{x}, \bar{y})$  of the centroid of a two–dimensional region  $\Omega$  can be calculated by the use of double integrals via:

$$\bar{x} = \frac{\iint_{\Omega} x \ dA}{\iint_{\Omega} \ dA}, \qquad \bar{y} = \frac{\iint_{\Omega} y \ dA}{\iint_{\Omega} \ dA}$$

• It is generally a good idea to sketch the region of integration so as to better–understand the geometry of the problem. Look for symmetry.

#### Exercises.

Calculate the centroid of the region lying in the first quadrant which is bounded by the curves:

$$y = 0;$$
  $y^2 = 2x;$   $x + y = 4.$ 

[Ans: 
$$(\bar{x}, \bar{y}) = (64/35, 5/7)$$
.]

### 4.8 How to calculate the mass of thin plates

View this lesson at http://www.youtube.com/watch?v=oty3f7wHY\_M, [27].

#### Motivation.

A common and important challenge in engineering is that of calculating the mass of a given object. Double integrals can be used to calculate the mass of simple two–dimensional objects, such as thin plates or sheets, if the object has a known density function.

#### Example.

A thin plate occupies the region bounded by the curves:

$$y = \sqrt{a^2 - x^2}; \quad x = \pm a; \quad y = -a.$$

If we associate the density function

$$\rho(x,y) := y + a$$

with each point in the plate, then calculate the total mass of the plate.



• If a thin plate occupies a simple region in the XY-plane and has a known density function  $\rho = \rho(x,y)$  then the mass of the plate may be calculated by using double integrals via

$$\text{mass} = \iint_{\Omega} \rho(x, y) \ dA.$$

 $\bullet$  It is generally a good idea to sketch the region of integration  $\Omega$  so as to better–understand the geometry of the problem.

#### Exercises.

If we change the density function in the previous example to

$$\rho(x,y) = x + a$$

then recalculate the total mass of the thin plate.

[Ans:  $a^3(2+\pi/2)$ ].

# Chapter 5

# Ordinary differential equations



### 5.1 Separable differential equations

View this lesson at http://www.youtube.com/watch?v=uQuBVa5PPy4, [28].

#### Motivation.

Ordinary differential equations (ODEs) are used to mathematically model a range of phenomena from science and engineering. ODEs naturally arise when making simple physical assumptions about the model under consideration. By computing a solution to an ODE we can make precise predictions about future and past states of the model of interest.

Separable ODEs are a special type of ODE and have the form

$$\frac{dy}{dx} = f(x)g(y).$$

#### Example.

(a) Solve the separable ODE

$$\frac{dy}{dx} = -\frac{x}{2y}.$$

(b) If we have the extra information y(0) = 1 then determine the constant in the solution in (a).

- To solve a separable ODE simply: separate the variables (via division and / or multiplication) and then integrate both sides.
- Sometimes some algebraic manipulation is required to identify a separable ODE.
- If an initial condition is known, then the arbitrary constant from the general solution can be determined.

#### Exercises.

Solve the following separable ODEs:

(a) 
$$\frac{dy}{dx} = \frac{2x}{3(y+1)^2}$$
 (b)  $\frac{dy}{dx} = 2xy$ ,  $y(0) = 1$ .

[Ans: (a)  $y(x) = -1 + (x^2 + c)^{1/3}$ ; (b)  $y(x) = Ae^{x^2}$  is the general solution (where A is a constant); and  $y(x) = e^{x^2}$  is the particular solution yielded from the initial condition.]

### 5.2 Linear, first-order differential equations

View this lesson at http://www.youtube.com/watch?v=hIsLGmrpoPo, [29].

#### Motivation.

Ordinary differential equations (ODEs) are used to mathematically model a range of phenomena from science and engineering. ODEs naturally arise when making simple physical assumptions about the model under consideration. By computing a solution to an ODE we can make precise predictions about future and past states of the model of interest.

Linear ODEs are a special type of ODE and have the form

$$\frac{dy}{dx} + p(x)y = q(x).$$

#### Example.

(a) Solve the linear ODE

$$\frac{dy}{dx} + \frac{1}{x}y = x^2$$

for the solution y(x) for x > 0.

(b) If we have the extra information y(1) = 0 then determine the constant in the solution in (a).

- Construct the integrating factor  $u(x) := e^{\int p(x) dx}$
- Multiply both sides of the ODE by u and collapse the left-hand-side to the derivative of  $y \cdot u(x)$ , ie  $\frac{d}{dx}(y \cdot u(x))$ .
- Integrate both sides and solve for y.
- If an initial condition is known, then the constant from the general solution can be determined.

#### Exercises.

Solve the following separable ODEs:

(a) 
$$\frac{dy}{dx} - 2xy = e^{x^2}$$
,  $y(0) = 1$ . (b)  $\frac{dy}{dx} + 2xy = 2x$ .

[Ans: (a)  $y(x) = e^{x^2}(x+c)$  is the general solution and the initial condition yields  $y(x) = e^{x^2}(x+1)$ ; (b)  $y(x) = 1 + ce^{-x^2}$ .]



### 5.3 Homogeneous, first-order ODEs

View this lesson at http://www.youtube.com/watch?v=UpLQUGBznE4, [30].

#### Motivation.

Ordinary differential equations (ODEs) are used to mathematically model a range of phenomena from science and engineering. By computing a solution to an ODE we can make precise predictions about future and past states of the model of interest. A homogenous, first order ODE is of the form

$$y' = f\left(\frac{y}{x}\right).$$

#### Example.

Solve the homogeneous, first-order ODE

$$y' = \frac{y - x}{y + x}$$

for y = y(x) with x > 0.

To solve a first-order, homogeneous ODE:

• Make the substitution

$$u = \frac{y}{x}$$

- ullet compute the derivative y' in terms of u'
- $\bullet$  obtain a separable ODE in u
- solve for u and then backsubstitute for to obtain y.

#### Exercises.

Solve

$$y' = (2x + y)/x, \quad x > 0$$

[Ans:  $y = 2x \ln x + Cx$ ]

## 5.4 2nd-order linear ordinary differential equations

View this lesson at http://www.youtube.com/watch?v=2symahFSBd8, [31].

#### Motivation.

Ordinary differential equations (ODEs) are used to mathematically model a range of phenomena from science and engineering. ODEs naturally arise when making simple physical assumptions about the model under consideration. By computing a solution to an ODE we can make precise predictions about future and past states of the model of interest.

We shall discuss "the method of undetermined coefficients" for the case

$$ay'' + by' + cy = 0$$

where a, b and c are given constants. These kinds of problems arise in the study of vibrating systems.

#### Example.

Solve the ODEs:

(a) 
$$y'' + 4y' + 3y = 0$$
; (b)  $y'' + 4y' + 4y = 0$ ; (c)  $y'' + 2y' + 5y = 0$ .

To solve the ODE ay'' + by' + cy = 0

- Solve the corresponding quadratic (characteristic) equation  $a\lambda^2 + b\lambda + c = 0$  for  $\lambda$ .
- If the solutions  $\lambda_1, \lambda_2$  are real and unequal then

$$y(x) = Ae^{\lambda_1 x} + Be^{\lambda_2 x}.$$

• If the solutions are equal, ie  $\lambda_1 = \lambda_2 = \lambda$  then

$$y(x) = Ae^{\lambda x} + Bxe^{\lambda x}.$$

• If the solutions  $\lambda_1, \lambda_2$  are complex conjugate pairs, ie  $\lambda_1 = \alpha + \beta i, \lambda_2 = \alpha - \beta i$  then

$$y(x) = e^{\alpha x} (A\cos\beta x + B\sin\beta x).$$

#### $\{$ Exercises. $\}$

Solve the following ODEs:

(a) 
$$y'' + 3y' + 2y = 0$$
; (b)  $y'' + 2y' + y = 0$ ; (c)  $y'' + 4y' + 5y = 0$ .  
[Ans: (a)  $y(x) = Ae^{-x} + Be^{-2x}$ ; (b)  $y(x) = Ae^{-x} + Bxe^{-x}$ ; (c)  $y(x) = e^{-2x}(A\cos x + B\sin x)$ .]

## 5.5 Nonhomogeneous differential equations

View this lesson at http://www.youtube.com/watch?v=haAV-\_6R5VU , [32].

#### Motivation.

Ordinary differential equations (ODEs) are used to mathematically model a range of phenomena from science and engineering. ODEs naturally arise when making simple physical assumptions about the model under consideration. By computing a solution to an ODE we can make precise predictions about future and past states of the model of interest.

We shall discuss the case

$$ay'' + by' + cy = f(x)$$

where a, b and c are given constants and f is a reasonably simple type of function. These kinds of problems arise in the study of vibrating systems with f representing an external forcing function.

#### Example.

Solve the ODEs:

(a) 
$$y'' - 5y' + 6y = 2x + 3$$
; (b)  $y'' - 5y' + 6y = 12e^{5x}$ ; (c)  $y'' - 5y' + 6y = 10e^{2x}$ .

What do the telephone handset and the Celsius thermometer have in common with the pacemaker and the computer mouse?

They are all Swedish inventions used every day worldwide.

Challenge Yourself - Study in Sweden

www.studyinsweden.se

To solve the ODE ay'' + by' + cy = f(x)

- Solve the corresponding homogeneous problem ay'' + by' + cy = 0 for  $y_H$ .
- Construct a particular solution  $y_P$  to the nonhomogeneous ODE, based on the form of f(x)
- The general solution is then  $y = y_P + y_H$ .

#### Exercises.

Solve the following ODEs:

(a) 
$$y'' + 3y' + 2y = e^x$$
; (b)  $y'' + 2y' + y = 2x$  (c)  $y'' + 4y' + 5y = 3$ .  
[Ans: (a)  $y(x) = Ae^{-x} + Be^{-2x} + e^x/6$ ; (b)  $y(x) = Ae^{-x} + Bxe^{-x} + 2x - 4$ ; (c)  $y(x) = e^{-2x}(A\cos x + B\sin x) + 3/5$ .]]

## 5.6 Variation of constants / parameters

View this lesson at http://www.youtube.com/watch?v=rhKoNLjOhJg, [33].

#### Motivation.

The method of variation of constants is a very powerful technique for solving 2nd-order, linear ODEs. It is useful when the method of undetermined coefficients does not apply.

We shall discuss the case

$$ay'' + by' + cy = f(x)$$

where a, b and c are given constants and f is a given function. These kinds of problems arise in the study of vibrating systems.

#### Example.

Solve the ODE

$$y'' + 4y = \csc 2x.$$

To solve the ODE ay'' + by' + cy = f(x)

- Formulate the general solution  $y_H$  to the homogeneous ODE ay'' + by' + cy = 0, that is,  $y_H = Ay_1(x) + By_2(x)$  with  $y_1$  and  $y_2$  being linearly independent.
- Construct a particular solution  $y_p$  to the inhomogeneous ODE ay'' + by' + cy = f(x) by using the  $y_1$  and  $y_2$  in

$$y_p = -y_1(x) \int \frac{y_2(x)f(x)}{aW(x)} dx + y_2(x) \int \frac{y_1(x)f(x)}{aW(x)} dx$$

where  $W(x) := y_1(x)y_2'(x) - y_2(x)y_1'(x)$ .

• The final (general) solution with have the form  $y = y_H + y_p$ .

#### Exercises.

Solve:

$$y'' + y = \sec x.$$

[Ans: 
$$y(x) = A\cos x + B\sin x + (\cos x)\ln|\cos x| + x\sin x$$
.]

## Chapter 6

## Matrices and quadratic forms

## STUDY FOR YOUR MASTER'S DEGREE IN THE CRADLE OF SWEDISH ENGINEERING

Chalmers University of Technology conducts research and education in engineering and natural sciences, architecture, technology-related mathematical sciences and nautical sciences. Behind all that Chalmers accomplishes, the aim persists for contributing to a sustainable future – both nationally and globally.



Please click the advert

## 6.1 Quadratic forms

View this lesson at http://www.youtube.com/watch?v=ATd3FzR4wpI, [34].

#### Motivation.

Many complicated equations of two and three variables can be simplified via a change of variables / co–ordinate axes. Our investigation involves quadratic forms and symmetric matrices.

#### Example.

Consider the quadratic form

$$S := \{(x, y): x^2 - 4xy + y^2 = 6\}.$$

Determine the point(s) that lie on S which are closest to the origin.

- Eigenvalues and eigenvectors play a major role in our method.
- If A is a symmetric matrix with eigenvalues  $\lambda_1$ ,  $\lambda_2$  then the Principal Axes Theorem says that we may write our quadratic form as

$$\lambda_1 y_1^2 + \lambda_2 y_2^2$$

where  $(y_1, y_2)$  are the new set of axes, which lie along the eigenvectors of A.

 $\bullet$  If P is an orthogonal matrix formed from normalized eigenvectors of A as columns, then the relationship between co-ordinates is

$$\mathbf{x} = P\mathbf{Y}$$

where 
$$\mathbf{x} = (x, y)^T$$
 and  $\mathbf{Y} = (y_1, y_2)^T$ .

• The ideas readily generalize to surfaces in 3-dimensional space.

#### Exercises.


Calculate the point(s) on the curve

$$x^2 + 8xy + 7y^2 = 36$$

that lie closest to the origin. [Ans:  $(y_1,y_2)=(\pm 2,0)$ , that is,  $(x,y)=\pm (2/\sqrt{5},4/\sqrt{5})$ ].

## Chapter 7

## Laplace transforms and applications





#### Get under the skin of it.

#### Graduate opportunities Cheltenham | £24,945 + benefits

One of the UK's intelligence services, GCHQ's role is two-fold: to gather and analyse intelligence which helps shape Britain's response to global events, and, to provide technical advice for the protection of Government communication and information systems. In doing so, our specialists – in IT, internet, engineering, languages, information assurance, mathematics and intelligence – get well beneath the surface of global affairs. If you thought the world was an interesting place, you really ought to explore our world of work.

## **TOP 100**

Please click the advert









#### www.careersinbritishintelligence.co.uk

Applicants must be British citizens. GCHQ values diversity and welcomes applicants from all sections of the community. We want our workforce to reflect the diversity of our work.

## 7.1 Introduction to the Laplace transform

View this lesson at http://www.youtube.com/watch?v=a7BzF01JtKw, [35].

#### Motivation.

Laplace transforms are used in solving initial value problems that involve linear, ordinary differential equations with constant coefficients. These types of problems usually arise in modelling of phenomena. Laplace transforms offer an advantage over other solution methods to initial value problems as they streamline the process and can easily deal with discontinuous forcing functions.

#### Example.

Define and denote the Laplace transform of a function f = f(t) by

$$\mathcal{L}\{f(t)\} := \int_0^\infty e^{-st} f(t) \ dt = F(s). \tag{7.1.1}$$

(i) From the above definition, calculate

$$\mathcal{L}\lbrace e^{-2t}\rbrace$$
, for all  $s > -2$ .

(ii) If a is a constant then use (i) to make a conjecture concerning

$$\mathcal{L}\lbrace e^{-at}\rbrace$$
, for all  $s>-a$ .

- While it is possible to directly use the definition of the Laplace transform to perform calculations, it is standard practice to use a table of Laplace transforms. This can save a lot of time!
- The *inverse* of the Laplace transform is denoted by  $\mathcal{L}^{-1}$ . Roughly speaking, it "undoes" the Laplace transform and vice-versa. From (ii) we deduce

$$\mathcal{L}^{-1}\left\{\frac{1}{s+3}\right\} = e^{-3t}.$$

#### Exercises.

(a) From the above definition (7.1.1), calculate

$$\mathcal{L}{5t+3}, \quad \text{for all} \quad s>0.$$

(b) If c and d are constants, then use (a) to make a conjecture about what

$$\mathcal{L}\{ct+d\}, \quad \text{for all} \quad s>0.$$

should be.

(c) Use (b) to calculate

$$\mathcal{L}^{-1}\left\{\frac{1}{s^2}\right\}.$$

[Ans: (a) 
$$5/s^2 + 3/s$$
; (b)  $c/s^2 + d/s$ ; (c) t.]

## 7.2 Laplace transforms + the first shifting theorem

View this lesson at http://www.youtube.com/watch?v=WpUbbsULIds, [36].

#### Motivation.

The first shifting theorem provides a convenient way of calculating the Laplace transform of functions that are of the form

$$f(t) := e^{-at}g(t)$$

where a is a constant and g is a given function.

#### Example.

Consider the first shifting theorem

$$\mathcal{L}\lbrace e^{-at}g(t)\rbrace = G(s+a)$$
 where  $G(s) = \mathcal{L}\lbrace g(t)\rbrace$ .

Apply the result to calculate:

(a)

$$\mathcal{L}\{e^{2t}t^3\};$$

(b)

$$\mathcal{L}^{-1}\left\{\frac{1}{(s-1)^3}\right\}.$$

- For the Laplace transform via the first shifting theorem, calculate G(s) from g(t) and then shift it by a units in an appropriate manner.
- For the inverse Laplace transform via the first shifting theorem, identify a and G(s) from G(s+a). Then calculate g(t) from G(s) and multiply by  $e^{-at}$ .

#### Exercises.

Calculate

(a)

 $\mathcal{L}\{e^t \sin t\};$ 

(b)

$$\mathcal{L}^{-1}\left\{\frac{1}{(s+2)^2}\right\}.$$
 [Ans: (a) 1/[1+(s-1)^2]; (b)  $te^{-2t}$ .]



#### **In Paris or Online**

International programs taught by professors and professionals from all over the world



BBA in Global Business MBA in International Management / International Marketing DBA in International Business / International Management MA in International Education

MA in Cross-Cultural Communication MA in Foreign Languages

Innovative – Practical – Flexible – Affordable

Visit: www.HorizonsUniversity.org

Write: Admissions@horizonsuniversity.org Call: 01.42.77.20.66

www.HorizonsUniversity.org

## 7.3 Laplace transforms + the 2nd shifting theorem

View this lesson at http://www.youtube.com/watch?v=Uyoxbr03eFU, [37].

#### Motivation.

Laplace transforms offer an advantage over other solution methods to initial value problems as they streamline the process and can easily deal with discontinuous forcing functions.

The second shifting theorem gives us a way of computing the Laplace transform of certain types of discontinuous functions.

#### Example.

Consider the second shifting theorem

$$\mathcal{L}\{u(t-c)g(t-c)\} = e^{-cs}G(s)$$
 where  $G(s) = \mathcal{L}\{g(t)\}$  and  $u(t-c)$  is the Heaviside step function.

Apply the result to calculate:

(a)

$$\mathcal{L}\{u(t-1)(t-1)^2\};$$

(b)

$$\mathcal{L}^{-1}\left\{\frac{2e^{-4s}}{s^3}\right\}.$$

- For the Laplace transform via the second shifting theorem, identify c and g(t) and then calculate G(s).
- For the inverse Laplace transform via the second shifting theorem, identify c and G(s). Then calculate g(t) from G(s) and shift it to form g(t-c).

#### Exercises.

Apply the second shifting theorem to calculate:

(a)

$$\mathcal{L}\{u(t-2)(t-2)^3\};$$

(b)

$$\mathcal{L}^{-1}\left\{\frac{e^{-2s}}{s^5}\right\}.$$

[Ans: (a) 
$$6e^{-2s}/s^4$$
; (b)  $u(t-2)(t-2)^4/24$ ].

## 7.4 Laplace transforms + differential equations

View this lesson at http://www.youtube.com/watch?v=SNVfyQ4\_avY, [38].

#### Motivation.

Laplace transforms offer an advantage over other solution methods to initial value problems as they streamline the process and can easily deal with discontinuous forcing functions.

#### Example.

Consider the transform of derivatives identities

$$\mathcal{L}{y'(t)} = sY(s) - y(0), \text{ where } Y(s) = \mathcal{L}{y(t)}$$
  
 $\mathcal{L}{y''(t)} = s^2Y(s) - sy(0) - y'(0),$ 

Apply the result to solve the initial value problem:

$$y'' + y = u(t - 1), \quad y(0) = 1, \quad y'(0) = 0.$$



Download free ebooks at bookboon.com

When applying Laplace transforms to solve initial value problems:

- 1. take the Laplace transform of both sides of the differential equation
- 2. apply the transform of derivatives identities
- 3. incorporate the initial conditions
- 4. solve for Y(s)
- 5. use inverse Laplace transforms to produce the solution y(t).

#### Exercises.

Apply the transform of derivatives identities to solve:

$$y'' + y = 2u(t - 1), \quad y(0) = 0, \quad y'(0) = 1.$$

[Ans: 
$$y(t) = \sin t + 2u(t-1)[1 - \cos(t-1)]$$
.]

#### LAPLACE TRANSFORMS

$$\mathcal{L}{f(t)} = \int_0^\infty e^{-st} f(t) dt = F(s)$$

f(t)	F(s)
1	1/s
t	$1/s^2$
$t^m$ ,	$m!/s^{m+1}$
$t^{\nu}, \ (\nu > -1)$	$\Gamma(\nu+1)/s^{\nu+1}$
$e^{-at}$	1/(s+a)
$\sin bt$	$b/(s^2+b^2)$
$\cos bt$	$s/(s^2+b^2)$
$\sinh bt$	$b/(s^2 - b^2)$
$\cosh bt$	$s/(s^2 - b^2)$
$\sin bt - bt \cos bt$	$2b^3/(s^2+b^2)^2$
$\sin bt + bt \cos bt$	$2bs^2/(s^2+b^2)^2$
$t \sin bt$	$2bs/(s^2+b^2)^2$
$te^{-at}$	$1/(s+a)^2$
u(t-c)	$e^{-cs}/s$
$e^{-at}g(t)$	G(s+a)
tg(t)	-G'(s)
u(t-c)g(t-c)	$e^{-cs}G(s)$
g'(t)	sG(s) - g(0)
g''(t)	$s^2G(s) - sg(0) - g'(0)$
g'''(t)	$s^{3}G(s) - s^{2}g(0) - sg'(0) - g''(0)$
$\int_0^t g(\tau)d\tau$	G(s)/s.

In this table, a and b are any real numbers, c is any non–negative real number, m is any non-negative integer,  $\nu$  is any real number larger than -1,  $\Gamma(\nu+1)=\int_0^\infty e^{-x}x^\nu dx$  and u(t) is defined by u(t)=0, for t<0, u(0)=1/2; u(t)=1 for t>0.

## Chapter 8

## Fourier series

The **Fourier series** of a function f = f(t) with period 2L is defined by

$$Sf(t) := a_0 + \sum_{n=1}^{\infty} \left[ a_n \cos \frac{n\pi t}{L} + b_n \sin \frac{n\pi t}{L} \right]$$

where

$$a_0 := \frac{1}{2L} \int_{-L}^{L} f(t) dt$$

$$a_n := \frac{1}{L} \int_{-L}^{L} f(t) \cos \frac{n\pi t}{L} dt$$

$$b_n := \frac{1}{L} \int_{-L}^{L} f(t) \sin \frac{n\pi t}{L} dt$$

and f and f' are piecewise continuous on (-L, L).

#### 8.1 Introduction to Fourier series

View this lesson at http://www.youtube.com/watch?v=3Ai3dKVPLcQ, [39].

#### Motivation.

Fourier series are used in solving differential equations that arise in the study of heat flow and vibrations. Fourier series provide a means of approximating discontinuous periodic functions over intervals (rather than just near certain points).

#### Example.

Calculate the Fourier series of

$$f(t) := \begin{cases} 1, & \text{for } 0 < t < \pi; \\ 0, & \text{for } t = 0, \pm \pi; \\ -1, & \text{for } -\pi < t < 0; \end{cases}$$
 (8.1.1)

with  $f(t) = f(t + 2\pi)$  for all t.

UNIVERSITY OF COPENHAGEN





Copenhagen Master of Excellence are two-year master degrees taught in English at one of Europe's leading universities

Come to Copenhagen - and aspire!

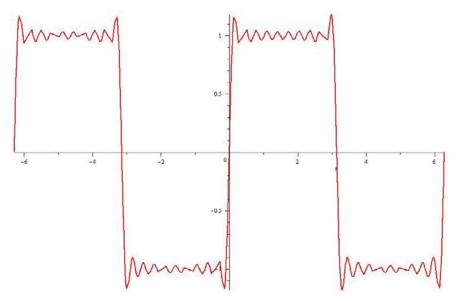
Apply now at

Please click the advert

www.come.ku.dk



Download free ebooks at bookboon.com



Maple has been used to plot the 10th partial sum of Fourier series of f.

#### The bigger picture.

- Integration is required to compute the Fourier coefficients  $a_0$ ,  $a_n$  and  $b_n$  and the calculations will simplify when f is odd or even.
- If f is continuous at a point c then Sf(c) = f(c).
- If f has a jump discontinuity at c then  $Sf(c) = [f(c^+) + f(c^-)]/2$ .

#### Exercises.

Calculate the Fourier series of

$$f(t) := \begin{cases} 1, & \text{for } 0 < t < 1; \\ 0, & \text{for } -1 < t < 0; \end{cases}$$
 (8.1.2)

with f(t) = f(t+2) for all t. [Ans:  $Sf(t) = \frac{1}{2} + \sum_{k=1}^{\infty} \frac{2}{(2k-1)\pi} \sin(2k-1)\pi t$ . Note that f is neither even nor odd, but can you see how to write it in terms of an odd function plus a constant? This can help to simplify the calculations!]

## 8.2 Odd + even functions + Fourier series

View this lesson at http://www.youtube.com/watch?v=1BjOvv6G3dA, [40].

#### Motivation.

Simplifications occur in the construction of Fourier series when dealing with odd or even functions.

#### Example.

Let

$$f(x) := x, \quad 0 < x \le 1.$$

Extend f as an odd (even) function  $f_o$  ( $f_e$ ) with period 2 and sketch their graphs on [-3,3]. Find  $Sf_e$  and  $Sf_o$ . Show

$$\sum_{k=1}^{\infty} \frac{1}{(2k-1)^2} = \frac{\pi^2}{8}.$$

- Integration is required to compute the Fourier coefficients  $a_0$ ,  $a_n$  and  $b_n$  and the calculations will simplify when f is odd or even.
- Simplifications occur when dealing with odd or even functions.
- If f is continuous at a point c then Sf(c) = f(c).
- If f has a jump discontinuity at c then  $Sf(c) = [f(c^+) + f(c^-)]/2$ .

#### Exercises.

Calculate the Fourier series of

$$f(x) := \begin{cases} 3, & \text{for } 0 \le x < 1, \\ -3, & \text{for } -1 < x < 0, \end{cases}$$

where f(x) = f(x+2). What is the value of Sf(0) and Sf(1/2)? [Ans:  $Sf(x) = \sum_{k=1}^{\infty} \frac{12}{(2k-1)\pi} \sin(2k-1)\pi t$ ; Sf(0) = 0; Sf(1/2) = 3.]



#### 8.3 More on Fourier series

View this lesson at http://www.youtube.com/watch?v=toBJWQGPRB4, [41].

#### Motivation.

Fourier series are used in solving differential equations that arise in the study of heat flow and vibrations. Fourier series provide a means of approximating discontinuous periodic functions over intervals (rather than just near certain points).

#### Example.

Let f(x) = |x| for  $x \in [-\pi, \pi]$  with  $f(x + 2\pi) = f(x)$ .

- i) Make a sketch of f on the interval  $[-3\pi, 3\pi]$ .
- ii) Calculate the Fourier series of f.
- iii) Let

$$g(x) = \begin{cases} 1, & 0 < x < \pi \\ -1, & -\pi < x < 0, \end{cases}$$

with  $g(x + 2\pi) = g(x)$ . By differentiating the Fourier series in b) ii) (or otherwise) obtain the Fourier series of g.

- iv) What does the Fourier series of g converge to at  $x = \pi$ ?
- v) Use the Fourier series for g to obtain a series representation for  $\pi/4$ .

- Integration is required to compute the Fourier coefficients  $a_0$ ,  $a_n$  and  $b_n$  and the calculations will simplify when f is odd or even.
- If f is continuous at a point c then Sf(c) = f(c).
- If f has a jump discontinuity at c then  $Sf(c) = [f(c^+) + f(c^-)]/2$ .
- Simplifications occur when dealing with odd or even functions.

#### Exercises.

Calculate the Fourier series of

$$f(x) := 3(x+1), \qquad -2 < x < 2$$

where f(x) = f(x+4).

[Ans: 
$$Sf(x) = 3 - 12 \sum_{n=1}^{\infty} \frac{(-1)^n}{n\pi} \sin \frac{n\pi x}{2}$$
.]

## 8.4 Applications of Fourier series to ODEs

View this lesson at http://www.youtube.com/watch?v=70KZhL7eVN8, [42].

#### Motivation.

Fourier series can be useful in solving differential equations that arise in the study of vibrations. They provide a means of approximating discontinuous periodic "forcing" functions over intervals (rather than just near certain points).

#### Example.

Calculate the solution of the initial value problem

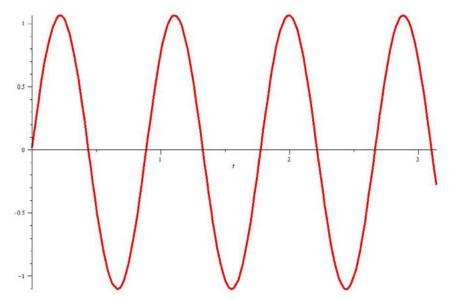
$$x'' + 50x = f(t),$$
  $x(0) = 0,$   $x'(0) = 0$ 

where

$$f(t) := \begin{cases} 1, & \text{for } 0 < t < \pi; \\ 0, & \text{for } t = 0, \pi, 2\pi; \\ -1, & \text{for } \pi < t < 2\pi; \end{cases}$$
 (8.4.3)

with  $f(t) = f(t + 2\pi)$  for all t. Hint: the Fourier sine series of f is

$$\sum_{k=1}^{\infty} \frac{4}{(2k-1)\pi} \sin(2k-1)t.$$



Maple has been used to plot the solution.

#### The bigger picture.

When applying Fourier series to solve initial value problems:

- If it is not already given, then calculate the Fourier series of the forcing function.
- Apply the basic theory of differential equations to calculate  $y_H$  and  $y_p$ .

# Please click the advert

## Chapter 9

## PDEs & separation of variables

# Destination MMU

MMU is proud to be one of the most popular universities in the UK. Some 34,000 students from all parts of the globe select from its curricula of over 1,000 courses and qualifications.

We are based in the dynamic yet conveniently compact city of Manchester, located at the heart of a sophisticated transport network including a major international airport on the outskirts. Parts of the campus are acclaimed for their architectural style and date back over 150 years, in direct contrast to our teaching style which is thoroughly modern, innovative and forward-thinking.

MMU offers undergraduate and postgraduate courses in the following subject areas:

- Art, Design & Performance
- Computing, Engineering & Technology
- Business & Management
- Science, Environmental Studies & Geography
- Law, Education & Psychology
- Food, Hospitality, Tourism & Leisure Studies
- Humanities & Social Science

For more details or an application form please contact MMU International. email: international@mmu.ac.uk telephone: +44 (0)161 247 1022 www.mmu.ac.uk/international

Metropolitan

University

## 9.1 Deriving the heat equation

View this lesson at http://www.youtube.com/watch?v=K-CI61wV6JQ, [43].

#### Motivation.

In the early 1800s, J. Fourier began a mathematical study of heat. A deeper understanding of heat flow had significant applications in science and within industry. A basic version of Fourier's efforts is the problem

$$\alpha^2 u_{xx} = u_t$$
;  $u(0,t) = 0 = u(L,t)$ ;  $u(x,0) = f(x)$ 

where: u(x,t) is the temperature at position x at time t;  $\alpha^2$  is a constant; and f is a given function.

#### Example.

Derive the heat equation

$$u_t = \alpha^2 u_{xx} \tag{9.1.1}$$

where  $\alpha^2 := \kappa/\rho c$  called the thermal diffusivity (in (length)<sup>2</sup>/time) and  $\kappa$ ,  $\rho$  and c are positive constants that depend on the material of the bar.

Our assumptions and method may be summarized as:

• The total amount of heat H = H(t) in D (say, in calories) is

$$H(t) = \int_{x_0}^{x_1} c\rho u(x, t) \ dx.$$

• Fourier's law of heat flow says that heat flows from hotter regions to colder regions and the flow rate is proportional to  $u_x$ 

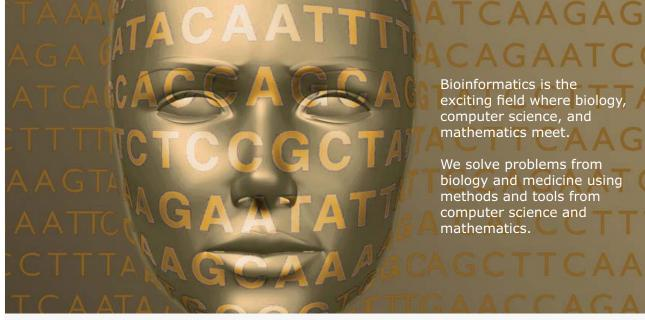
$$\frac{dH}{dt} = -\kappa u_x(x_0, t) - (-\kappa u_x(x_1, t)).$$

• Differentiation then gives us two expressions for dH/dt which can be equated to form the heat equation.



Please click the advert

# Develop the tools we need for Life Science Masters Degree in Bioinformatics



Read more about this and our other international masters degree programmes at www.uu.se/master

#### 9.2 Heat equation & separation of variables

View this lesson at http://www.youtube.com/watch?v=Jfn6A1jZF5g, [44].

#### Motivation.

The method of "separation of variables" is a powerful technique that enables us to solve linear partial differential equations that arise in the modelling of various physical processes. In some problems, Fourier series are an important element of the approach.

#### Example.

Solve

$$4u_{xx} = u_t, 0 < x < \pi, \ t > 0; (9.2.2)$$

$$4u_{xx} = u_t,$$
  $0 < x < \pi, \ t > 0;$   $(9.2.2)$   
 $u(0,t) = 0,$   $t > 0;$   $(9.2.3)$   
 $u(\pi,t) = 0,$   $t > 0;$   $(9.2.4)$   
 $u(x,0) = f(x),$   $0 \le x \le \pi.$   $(9.2.5)$ 

$$u(\pi, t) = 0, t > 0;$$
 (9.2.4)

$$u(x,0) = f(x), \quad 0 \le x \le \pi.$$
 (9.2.5)

with  $f(x) = \sin x - 2\sin 2x$ .

Our method may be summarized as:

- Assume a solution is in the form u(x,t) = X(x)T(t).
- Formulate and solve two ODEs for X and T determining which values of the separation constant  $\gamma$  are relevant.
- If required incorporate Fourier series.

#### Exercises.

Solve (9.2.2) - (9.2.5) but with  $f(x)=-\sin 2x+3\sin 5x$  as the initial temperature. [Ans:  $(u(x,t)=-e^{-16t}\sin 2x+3e^{-200t}\sin 5x.]$ 

#### Heat equation & Fourier series 9.3

View this lesson at http://www.youtube.com/watch?v=4jYgpHLP6xs, [45].

#### Motivation.

The method of "separation of variables" is a powerful technique that enables us to solve linear partial differential equations that arise in the modelling of various physical processes. In many problems Fourier series are an important element of the solution method.

#### Example.

Solve

$$4u_{xx} = u_t, 0 < x < \pi, \ t > 0; (9.3.6)$$

$$u(0,t) = 0,$$
  $t > 0;$  (9.3.7)  
 $u(\pi,t) = 0,$   $t > 0;$  (9.3.8)  
 $u(x,0) = x, \quad 0 \le x \le \pi.$  (9.3.9)

$$u(\pi, t) = 0, t > 0;$$
 (9.3.8)

$$u(x,0) = x, \quad 0 \le x \le \pi.$$
 (9.3.9)

In previous lectures, we have applied the method of separation of variables to the above problem, obtaining

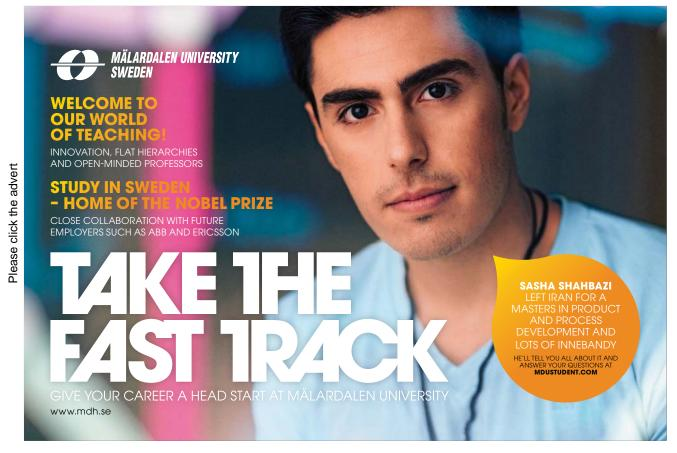
$$u(x,t) = \sum_{n=1}^{\infty} b_n e^{-4n^2t} \sin nx.$$

where  $b_n$  are constants to be determined. In particular, (9.2.5) yields

$$u(x,0) = x = \sum_{n=1}^{\infty} b_n \sin nx, \quad 0 \le x \le \pi.$$

Our method may be summarized as:

- Assume a solution is in the form u(x,t) = X(x)T(t).
- Formulate and solve two ODEs for X and T determining which values of the separation constant  $\gamma$  are relevant from the associated boundary conditions.
- If required incorporate Fourier series.



Download free ebooks at bookboon.com

## 9.4 Wave equation and Fourier series

View this lesson at http://www.youtube.com/watch?v=4UtGyd86FjI, [46].

#### Motivation.

The method of "separation of variables" is a powerful technique that enables us to solve linear partial differential equations that arise in the modelling of various physical processes. In some problems, Fourier series are an important element of the approach. We now apply these ideas to solve the wave equation.

#### Example.

Solve

$$9u_{xx} = u_{tt}, \quad 0 < x < \pi, \quad t > 0;$$
 (9.4.10)

$$u(0,t) = 0, u(\pi,t) = 0, t > 0;$$
 (9.4.11)

$$u(x,0) = f(x), u_t(x,0) = 0, 0 \le x \le \pi.$$
 (9.4.12)

where

$$f(x) := \left\{ \begin{array}{ll} x, & \text{for } 0 \le x \le \pi/2; \\ \pi - x, & \text{for } \pi/2 \le x \le \pi. \end{array} \right.$$

Our method may be summarized as:

- Assume a solution is in the form u(x,t) = X(x)T(t).
- ullet Formulate and solve two ODEs for X and T determining which values of  $\gamma$  are relevant from the associated boundary conditions.
- $\bullet\,$  If required incorporate Fourier series.

## **Bibliography**

- [1] Tisdell, Chris. "Engineering mathematics YouTube workbook playlist" http://www.youtube.com/playlist?list=PL13760D87FA88691D, accessed on 1/11/2011 at DrChrisTisdell's YouTube Channel http://www.youtube.com/DrChrisTisdell.
- [2] Tisdell, Chris. "Partial derivatives + PDEs tutorial" http://www.youtube.com/watch? v=SV56UC31rbk, accessed on 1/11/2011 at DrChrisTisdell's YouTube Channel http://www.youtube.com/DrChrisTisdell.
- [3] Tisdell, Chris. "Chain rule + partial derivatives" http://www.youtube.com/watch?v=HOzMR22HsiA, accessed on 1/11/2011 at DrChrisTisdell's YouTube Channel http://www.youtube.com/DrChrisTisdell.
- [4] Tisdell, Chris. "Taylor polynomials + functions of two variables" http://www.youtube.com/watch?v=Z7yTsoMTjnM, accessed on 1/11/2011 at DrChrisTisdell's YouTube Channel http://www.youtube.com/DrChrisTisdell.
- [5] Tisdell, Chris. "Partial derivatives + error estimation" http://www.youtube.com/watch?v=wLrHCkesOA8, accessed on 1/11/2011 at DrChrisTisdell's YouTube Channel http://www.youtube.com/DrChrisTisdell.
- [6] Tisdell, Chris. "Differentiate under integral signs: Leibniz rule" http://www.youtube.com/watch?v=cipIYpDu9YY, accessed on 1/11/2011 at DrChrisTisdell's YouTube Channel http://www.youtube.com/DrChrisTisdell.
- [7] Tisdell, Chris. "How to find + classify critical points of functions" http://www.youtube.com/watch?v=LGF1LcLnSfE, accessed on 1/11/2011 at DrChrisTisdell's YouTube Channel http://www.youtube.com/DrChrisTisdell.
- [8] Tisdell, Chris. "Finding critical points of functions" http://www.youtube.com/watch? v=lq2kdnRY5h8, accessed on 1/11/2011 at DrChrisTisdell's YouTube Channel http://www.youtube.com/DrChrisTisdell.
- [9] Tisdell, Chris. "Method of Lagrange multipliers" http://www.youtube.com/watch?v=4E-uLaRhrcA, accessed on 1/11/2011 at DrChrisTisdell's YouTube Channel http://www.youtube.com/DrChrisTisdell.
- [10] Tisdell, Chris. "Lagrange multipliers: an example" http://www.youtube.com/watch? v=5w-b1yU9hy4, accessed on 1/11/2011 at DrChrisTisdell's YouTube Channel http://www.youtube.com/DrChrisTisdell.

- [11] Tisdell, Chris. "Lagrange multipliers: 2 constraints" http://www.youtube.com/watch? v=7fRYd8PKeGY, accessed on 1/11/2011 at DrChrisTisdell's YouTube Channel http://www.youtube.com/DrChrisTisdell.
- [12] Tisdell, Chris. "Vector functions of one variable tutorial. Chris Tisdell UNSW Sydney" http://www.youtube.com/watch?v=hmNlDuk08Yk, accessed on 1/11/2011 at DrChris-Tisdell's YouTube Channel http://www.youtube.com/DrChrisTisdell.
- [13] Tisdell, Chris. "Gradient of a function." http://www.youtube.com/watch?v= Xw5wsWDt1Cg, accessed on 1/11/2011 at DrChrisTisdell's YouTube Channel http://www.youtube.com/DrChrisTisdell.
- [14] Tisdell, Chris. "Divergence of a vector field." http://www.youtube.com/watch?v=quZlfp59iJg, accessed on 1/11/2011 at DrChrisTisdell's YouTube Channel http://www.youtube.com/DrChrisTisdell.
- [15] Tisdell, Chris. "Curl of a vector fields." http://www.youtube.com/watch?v=qeOTOYufpSY, accessed on 1/11/2011 at DrChrisTisdell's YouTube Channel http://www.youtube.com/DrChrisTisdell.
- [16] Tisdell, Chris. "Line integrals." http://www.youtube.com/watch?v=6YuyBnXBFXg, accessed on 1/11/2011 at DrChrisTisdell's YouTube Channel http://www.youtube.com/DrChrisTisdell.
- [17] Tisdell, Chris. "Curl, grad and line integral example." http://www.youtube.com/watch?v=S2rT2zK2bdo, accessed on 1/11/2011 at DrChrisTisdell's YouTube Channel http://www.youtube.com/DrChrisTisdell.
- [18] Tisdell, Chris. "Div, curl + line integral example." http://www.youtube.com/watch? v=nH5KCrEuvyA, accessed on 1/11/2011 at DrChrisTisdell's YouTube Channel http://www.youtube.com/DrChrisTisdell.
- [19] Tisdell, Chris. "Flux in the plane." http://www.youtube.com/watch?v=YHiTuLNu3Sc, accessed on 1/11/2011 at DrChrisTisdell's YouTube Channel http://www.youtube.com/DrChrisTisdell.
- [20] Tisdell, Chris. "Double integral introduction." http://www.youtube.com/watch?v=My6sdEekbHM, accessed on 1/11/2011 at DrChrisTisdell's YouTube Channel http://www.youtube.com/DrChrisTisdell.
- [21] Tisdell, Chris. "Tutorial double integrals." http://www.youtube.com/watch?v=9cAVY9niDnI, accessed on 1/11/2011 at DrChrisTisdell's YouTube Channel http://www.youtube.com/DrChrisTisdell.
- [22] Tisdell, Chris. "Reverse the order in double integrals." http://www.youtube.com/watch?v=zxyx73HAtfQ, accessed on 1/11/2011 at DrChrisTisdell's YouTube Channel http://www.youtube.com/DrChrisTisdell.

- [23] Tisdell, Chris. "Double integrals + area." http://www.youtube.com/watch?v= wiFUGkHTm00, accessed on 1/11/2011 at DrChrisTisdell's YouTube Channel http://www.youtube.com/DrChrisTisdell.
- [24] Tisdell, Chris. "Polar coordinates and double integrals." http://www.youtube.com/watch?v=zknGq9CvZTQ, accessed on 1/11/2011 at DrChrisTisdell's YouTube Channel http://www.youtube.com/DrChrisTisdell.
- [25] Tisdell, Chris. "Double integrals & polar co-ordinates." http://www.youtube.com/watch?v=T0a3hgRT7iA, accessed on 1/11/2011 at DrChrisTisdell's YouTube Channel http://www.youtube.com/DrChrisTisdell.
- [26] Tisdell, Chris. "Centriod & double integrals." http://www.youtube.com/watch?v=rIVB-OsNJvY, accessed on 1/11/2011 at DrChrisTisdell's YouTube Channel http://www.youtube.com/DrChrisTisdell.
- [27] Tisdell, Chris. "Center of mass + double integrals." http://www.youtube.com/watch? v=oty3f7wHY\_M, accessed on 1/11/2011 at DrChrisTisdell's YouTube Channel http://www.youtube.com/DrChrisTisdell.
- [28] Tisdell, Chris. "Separable differential equations." http://www.youtube.com/watch?v=uQuBVa5PPy4, accessed on 1/11/2011 at DrChrisTisdell's YouTube Channel http://www.youtube.com/DrChrisTisdell.
- [29] Tisdell, Chris. "Linear, first-order differential equations." http://www.youtube.com/watch?v=hIsLGmrpoPo, accessed on 1/11/2011 at DrChrisTisdell's YouTube Channel http://www.youtube.com/DrChrisTisdell.
- [30] Tisdell, Chris. "Homogeneous first order ordinary differential equation." http://www.youtube.com/watch?v=UpLQUGBznE4, accessed on 1/11/2011 at DrChrisTisdell's YouTube Channel http://www.youtube.com/DrChrisTisdell.
- [31] Tisdell, Chris. "How to sovle 2nd-order differential equations." http://www.youtube.com/watch?v=2symahFSBd8, accessed on 1/11/2011 at DrChrisTisdell's YouTube Channel http://www.youtube.com/DrChrisTisdell.
- [32] Tisdell, Chris. "Nonhomogeneous 2nd-order differential equations." http://www.youtube.com/watch?v=haAV-\_6R5VU, accessed on 1/11/2011 at DrChrisTisdell's YouTube Channel http://www.youtube.com/DrChrisTisdell.
- [33] Tisdell, Chris. "Variation of constants / parameters." http://www.youtube.com/watch?v=rhKoNLjOhJg, accessed on 1/11/2011 at DrChrisTisdell's YouTube Channel http://www.youtube.com/DrChrisTisdell.
- [34] Tisdell, Chris. "Principal axes theorem." http://www.youtube.com/watch?v=ATd3FzR4wpI, accessed on 1/11/2011 at DrChrisTisdell's YouTube Channel http://www.youtube.com/DrChrisTisdell.

- [35] Tisdell, Chris. "Intro to Laplace transform + how to calculate them." http://www.youtube.com/watch?v=a7BzF0lJtKw, accessed on 1/11/2011 at DrChrisTisdell's YouTube Channel http://www.youtube.com/DrChrisTisdell.
- [36] Tisdell, Chris. "First shifting theorem of Laplace transforms." http://www.youtube.com/watch?v=WpUbbsULIds, accessed on 1/11/2011 at DrChrisTisdell's YouTube Channel http://www.youtube.com/DrChrisTisdell.
- [37] Tisdell, Chris. "Second shifting theorem: Laplace transforms." http://www.youtube.com/watch?v=UyoxbrO3eFU, accessed on 1/11/2011 at DrChrisTisdell's YouTube Channel http://www.youtube.com/DrChrisTisdell.
- [38] Tisdell, Chris. "Laplace transforms + differential equations." http://www.youtube.com/watch?v=SNVfyQ4\_avY, accessed on 1/11/2011 at DrChrisTisdell's YouTube Channel http://www.youtube.com/DrChrisTisdell.
- [39] Tisdell, Chris. "Intro to Fourier series & how to calculate them." http://www.youtube.com/watch?v=3Ai3dKVPLcQ, accessed on 1/11/2011 at DrChrisTisdell's YouTube Channel http://www.youtube.com/DrChrisTisdell.
- [40] Tisdell, Chris. "Fourier series: odd & even functions." http://www.youtube.com/watch?v=1BjOvv6G3dA, accessed on 1/11/2011 at DrChrisTisdell's YouTube Channel http://www.youtube.com/DrChrisTisdell.
- [41] Tisdell, Chris. "Fourier series review." http://www.youtube.com/watch?v=toBJWQGPRB4, accessed on 1/11/2011 at DrChrisTisdell's YouTube Channel http://www.youtube.com/DrChrisTisdell.
- [42] Tisdell, Chris. "Fourier series & differential equations." http://www.youtube.com/watch?v=70KZhL7eVN8, accessed on 1/11/2011 at DrChrisTisdell's YouTube Channel http://www.youtube.com/DrChrisTisdell.
- [43] Tisdell, Chris. "Heat equation derivation." http://www.youtube.com/watch?v= K-CI61wV6JQ, accessed on 1/11/2011 at DrChrisTisdell's YouTube Channel http://www.youtube.com/DrChrisTisdell.
- [44] Tisdell, Chris. "Heat equation: separation of variables." http://www.youtube.com/watch?v=Jfn6A1jZF5g, accessed on 1/11/2011 at DrChrisTisdell's YouTube Channel http://www.youtube.com/DrChrisTisdell.
- [45] Tisdell, Chris. "Heat equation + Fourier series." http://www.youtube.com/watch?v=4jYgpHLP6xs, accessed on 1/11/2011 at DrChrisTisdell's YouTube Channel http://www.youtube.com/DrChrisTisdell.
- [46] Tisdell, Chris. "Wave equation + Fourier series + Separation of variables." http://www.youtube.com/watch?v=4UtGyd86FjI, accessed on 1/11/2011 at DrChrisTisdell's YouTube Channel http://www.youtube.com/DrChrisTisdell.